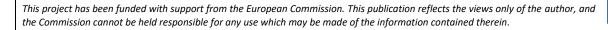


# Operational Guideline on Context and Training Tools

Project No. 601217-EPP-1-2018-1-BE-EPPKA2-SSA-B







Co-funded by the Erasmus+ Programme of the European Union





# **Document Details**

Deliverable Number:	D3.3
Due Date:	June 2023
Leading Organization:	EC Nantes
Participating Organizations:	LMS, Lortek, Ansys , EWF, LAK, Polimi
Reviewers	Polimi, IMR
Review Date	June 2023
Languages(s):	EN
Dissemination level:	Public





# Contents

Contents .		3
1 Executiv	e Summary	5
2 Introduc	tion	6
3 The curr	ent state of in-use context and training tools in Additive Manufacturing	7
3.1	Current state of learning contexts in Additive Manufacturing	7
3.1.1	Introduction	7
3.1.2	Opportunities in time of COVID	10
3.1.3	Classroom learning/ Presential learning	11
3.1.4	On-line learning/distance learning	15
3.1.5	Laboratory (practical activities)	17
3.1.6	AM Certifications and Diplomas	
3.1.7	In-company training/ on the job training and Internship in company	19
3.1.8	Blended learning	20
3.1.9	Overview of the Presented Learning Contexts	21
3.2	Current state of training tools in Additive Manufacturing	22
3.2.1	Teaching Factory Paradigm	22
3.2.2	Serious games	24
3.2.3	Augmented reality	25
3.2.4	Project-based learning	26
3.2.5	Case studies	27
3.2.6	Lectures by AM Experts	28
3.2.7	Simulation software	28
3.2.8	Educational videos and animations	29
3.3	Overview of the Presented Learning Tools	29
3.4	European AM projects activities supporting AM Learning and Training	32
4 SAM Op	erational guideline on context and training tools	
4.1	Examples of Learning Contexts and Tools from SAM Partners	33
4.1.1	LORTEK	33
4.1.2	LZH Laser Akademie GmbH	37
4.1.3	Irish Manufacturing Research (IMR)	
4.1.4	IDONIAL	





	4.1.5	Educational Software - Granta EduPack	39
	4.2	Meta-analysis of pilot studies and surveys conducted in the SAM project	41
	4.2.1	Pilot studies	41
	4.2.2	Systematic analysis	42
	4.2.3	Surveys	52
	4.2.4	Conclusions of meta-analysis	53
5	Approve	d set of recommendations for AM training context and tools	56
6	Conclusio	ons	58
7	Referenc	es	60
AI	PPENDIX	1: GLOSSARY OF TERMS REGARDING LEARNING CONTEXT AND LEARNING TOOLS	61

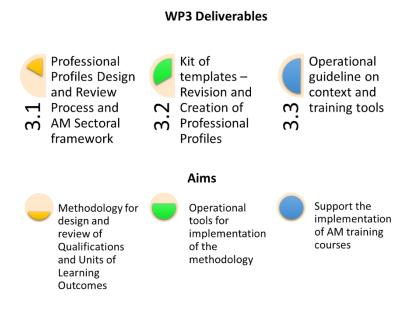




## 1 Executive Summary

SAM (Sector Skills Strategy in Additive Manufacturing) project, aims to deliver together with all partners and stakeholders a shared vision and collaborative skill solutions capable to foster and support the growth, innovation and competitiveness in the Additive Manufacturing (AM) sector.

Work package (WP) 3 is composed of three deliverables (Figure 1) settling the methodology for design and review of professional profiles, qualifications, and Units of learning outcomes. This deliverable reports the third part of the work done in Work Package 3, following the proposed methodology for creating and revising professional profiles (D3.1) and the kits and templates to apply this methodology (D3.2).



#### Figure 1: WP3 Deliverables overview

The main contribution of this document is to map and assess training contexts and training tools that match the learning outcomes of qualifications. Learning context is defined as the situation in which learning or understanding is taking place. Training tools are all those programs, platforms, or templates that help trainers deliver their training to their learners. In 2008, the EQF defined learning outcomes as statements of what a learner knows, understands and is able to do on completion of a learning process, which may be defined in terms of knowledge, skills, and competence. This can be especially important for assessment and evaluation in order to assess the knowledge. In case of the SAM project, the learning outcomes will be specified as skills and knowledge. Often, "Bloom's Taxonomy" is used to describe the knowledge and skills. This model is a hierarchical model that categorizes learning objectives into varying levels of complexity, from basic knowledge and comprehension to advanced evaluation and creation.

This document contains a list and description of in-use learning contexts and training tools in AM training. For every training context/tool, there is a description of its "advantages", "constraints", and "recommendation for being used in AM training", which give a good insight on how well each context/tool might contribute to AM training/teaching.





In addition, the deliverable benefits from data collected by means of the survey for training centres to show the status of in-demand skills, namely digital and green skills, which are being taught in existing AM courses. Finally, in the last section some examples of training and learning tools from SAM partners support the results from the document analysis, which are discussed in previous sections.

The last revision of this deliverable (number 3) includes additional results of the meta-analysis carried out with the data supplied from pilot studies and survey conducted by partners along the three initial years of SAM project . It also includes the conclusions of meta-analysis and provides a holistic picture of the training contexts and tools derived from pilot and survey analysis and an interpretation of the most used training tools per particular skill need . The last section of this updated deliverable includes a set of recommendations for additive manufacturing training contexts and tools that were discussed with experts and industrial stakeholders in a workshop organized on 21<sup>st</sup> April 2022. The identified recommendations were validated in another special session during the 8<sup>th</sup> SAM project's technical meeting held in May 2022.

## 2 Introduction

The global AM market was worth \$9.3 billion in 2018, growing rapidly 18% since the year before, according to SmarTech Publishing, a leading 3D printing analysis firm (1) (for example 3DPrint.com owner, 3DR Holdings, has acquired an interest in SmarTech Markets Publishing; the Leading Industry Analysis Firm in the Additive Manufacturing Sector. SmarTech Publishing is the only firm providing granular market analysis for the 3D printing/additive manufacturing industry). Moreover, in a recent study, Deloitte indicates that the industry is growing at an even faster rate and that the global AM market is expected to grow past \$21 billion in revenue by (2). At the same time, the Society of Manufacturing Engineers (SME) found nine out of ten manufacturers have difficulty in (3). Therefore, the need for AM education and professional training is urgently needed to enable AM industry growth.

Following the main efforts conducted in the previous tasks of this work package, which include the definition of a methodology to design and review professional profiles in Additive Manufacturing (AM), this deliverable aims providing an overview of training contexts and tools which will allow stakeholders to implement the professional profiles within a real case scenario. The focus is on the specific learning/teaching contexts that fit well with AM education/training programs, as well as the training tools that support trainees/learners in achieving specific learning outcomes.

This deliverable, together with D3.1 and D3.2, provides a tool kit including the methodology for creation and revision professional profile, a kit of templates to apply this methodology, and a map of training context/tools that enables WP5 and WP6 to move one step forward during the implementation of pilot courses.





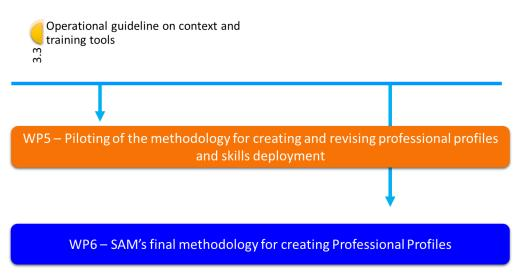


Figure 2: Interaction flow between D3.3 and remaining project outcomes

To fully explore the availability of specific AM learning and teaching contexts, the document aims at studying the current state of the learning contexts and training tools in AM available. Accordingly, the review is divided in two main sections focused on learning contexts (Section 3) and learning tools (Section 4) respectively. At the end of each section an overview of positive and negative aspects of each context or tool is outlined. An overview of the different relevant European initiatives concerning education in AM is given in Section 5. Finally, direct experience of SAM partners, which can be considered as leading organizations operating in the European AM field, are described in Section 6.

## 3 The current state of in-use context and training tools in Additive Manufacturing

In order to clarify the meaning of the content of the following sections (3.1 and 3.2), a glossary of terms regarding learning context and learning tools has been included in the Appendix 1 (page 61).

# 3.1 Current state of learning contexts in Additive Manufacturing

## 3.1.1 Introduction

AM is one of the most promising and rapidly growing domains in manufacturing and engineering. The qualifications are evolving beyond technical competences and including some other types of skills, classified and discussed in more detail in WP2. Moreover, the analysis of existing education/training programs in AM reveals that most of them have not only been focused on a single learning context but rather consists of a combination of learning contexts. It is now being expanded into various fields. Therefore, AM is considered a multi-disciplinary field that should be appropriately treated in education and training programs, without forgetting the underlying roots of mechanical and material engineering.

Despite the strong industrial growth, AM education is currently strongly underrepresented in academia, being regarded as a minor subject in engineering curricula. Most universities approach AM with introductory classes and applied workshops to demonstrate the AM capabilities in manufacturing and design freedom.





An example for a well-developed course in AM, is the teaching approach at the Massachusetts Institute of Technology (MIT) for engineering students which differs from that for trainees in industry: For engineering students in the last years of undergraduate and upper graduate levels, the AM training is a triangle pedagogic context (the tree basic learning tools) consisting of classroom sessions, a series of laboratory practices and real case projects. The course begins with the lectures to build a base of comprehension of AM and its related processes. After the introduction, the lectures and laboratory sessions enable the students to experience both learning and application enabling students to experience concurrently learning and practicing. For instance, Fused Deposition Modelling (FDM) is being taught in the class and teams of students are being assigned practices related to the process, including pre-processing (working with some software for part design), printing (employing and observing printing machine functionality), post-processing, and inspection. The next step is an individual project assignment. Each student will be assigned to design and/or assemble a part with the purpose of giving him/her hands-on experience in dealing with challenges in constraints and attributes of the chosen AM process. This problem-centre method enables students to become proactive and learn how to investigate problems, which competences are necessary to solve them, and learn how to investigate problems highlighting the competencies which are necessary. After that, based on their understanding as well as available resources, students will be able to select the most appropriate AM process to complete the assignment. Students face real problems, which will enhance their knowledge and skills. It removes the shortfalls of some conventional methods being focused on giving students specific information and asking them to do an assignment based on that given information.

Another example can be found at the Department of Mechanical Engineering of Politecnico di Milano where both Master of Science (MSc) level courses and professional training is offered. Two examples of MSc courses on AM include an Additive Manufacturing course delivered to different streams (Mechanical Engineering, Automation Engineering, Management Engineering, Design) (4) and the Additive Manufacturing for Space and Aerospace course for Mechanical and Management Engineering students, which is also open to PhD students (5). These courses are based on a mix of lectures, discussion of case studies, testimonials from industry, in-class exercises, laboratory activities as well as training on the computer, by design, specific programs dedicated to AM etc. Laboratory activities are conducted to allow students to develop hands-on knowledge on specific AM problems and their virtual representation.

Researchers and faculties of Politecnico di Milano are also involved in different training programmes for AM delivered to professionals. Some examples include: 1) Master Additive Manufacturing, Milan, organized by MIP Graduate School of Business – Management Academy, Politecnico di Milano, 2) Metal Additive Manufacturing - Scenario Research and Industrial Experience, organized by the International Centre for Mechanical Sciences, Università di Udine, 3) Master Bosch Industry 4.0, organized by Cefriel, Politecnico di Milano for Bosch Italia, 4) Master Progetto Formativo Additive Manufacturing Advanced, organized by Confindustria Firenze Formazione for Baker Hughes, a GE Company, 5) Master Additive Manufacturing, organized by Rina Consulting. These courses are based on a mix of lectures, laboratories visits and laboratory activities depending on the background and expertise level of the trainees. Examples of learning contexts and training tools related to these courses are discussed in the following sections.

In the context of the SAM project, as "real-case" scenarios, pilot certified qualification courses offered by the EWF (a main partner in the SAM project) are re-developed or developed. Which qualification will be developed will be selected from the various surveys that will be sent out to industry, training centres and workforce twice a year. From these, the qualifications that seem to be in demand the most; will be selected to be piloted by the different partners under real-case conditions. Hence, partners are advised to follow the structure, competence units and detailed knowledge as closely as possible.





To test the applicability and delivery of these pilot "real-case" scenarios a number of sessions were run over the course of the project focussing on different CUs each time.

The 1<sup>st</sup> stage piloting took place in late 2020/early 2021, the CU's focused on were:

Competence Unit	Hours /Mode	Partner	
00 AM overview	5 /Presential	Lortek	
01 DED–Arc Process	42 /Presential	AITIIP	
O8 DED-LB Process	15 / Online	FA	
15 PBF-LB Process	27/ Online	IMR	
25 Post Processing Methods for AM Parts	Online	LMS	
26 Introduction to Materials	Online	UBRUN Ansys	
27 AM with Steel Feedstock	Online	EPMA	
30 Additive Manufacturing with Nickel Feedstock	7/ Online	EPMA	
31 AM for Titanium	11/Presential	Lortek	
34 Process Selection	20 /online	EC Nantes	
35 AM process integration	21/Presential	AITIIP	
36 Coordination of AM	7/ Online	MTC	
43 Production of PBF-LB parts	18/Online	POLIMI	
44 Conformity of PBF-LB parts	20/Online	POLIMI	
45 Conformity of facilities featuring PBF-LB	14/ Online	ISQ	
61 Simulation Analysis	20 /Online	IDONIAL	
62 AM Simulation Execution	44/online	Ansys	

The 2<sup>nd</sup> stage piloting took place in summer 2021, the CU's focused on were:

Competence Unit	Hours /Mode	Partner
63 Certification, Qualification and Standardization in Additive Manufacturing (CQS)	7/Online	IMR & MTC
63 Certification, Qualification and Standardization in Additive Manufacturing (CQS)	7 /Online	LORTEK
63 Certification, Qualification and Standardization in Additive Manufacturing (CQS)	7 /Online	FA
64 Business for AM	17 / Online	EC Nantes
65 - Overview on polymer materials and properties	Online	ISQ
65 - Overview on polymer materials and properties	Online	UBRUN & Ansys
66 - Designing Polymers AM Parts	Online	MTC & AITIIP
67 - Post Processing for Polymers	7 /Presential	LAK
68 - Design for Material Extrusion	Online	FA
68 - Design for Material Extrusion	Online	LMS
69 - Design for PBF Polymer	Online	LMS & AITTIP
70 - Design for VAT Photopolymerization	Online	FA

The 3<sup>rd</sup> stage piloting took place from January to March 2023, the CU's focused on were:





Competence Unit	Hours /Mode	Partner
CU 63 - Certification, Qualification and Standardization in Additive Manufacturing (CQS) – for sectors	7 /Online	FA
CU 72 - Metal Binder Jetting Process	28/online	POLIMI, MTC, LORTEK
CU 73 - Sustainability for AM	7/online	IMR
CU 73 - Sustainability for AM	7/online	ITCAM

The pilots culminated with the Metal AM Coordinator Qualification Pilot (Oct 2022-May 2023)

Competence Unit	Hours /Mode	Partner
00 - Additive manufacturing Process Overview	3.5 / Online	ISQ
01: DED-Arc Process	35 / Online	MTC & LORTEK
08- DED-LB Process	28/ Online	MTC
15- PBF-LB Process	28/ Online	IMR
25- Post Processing	10.5/ Online	LMS
34- Process Selection	24.5/ Online	EC NANTES
35- Metal AM Integration	17.5/ Online	IDONIAL
36- Coordination Activities	7/ Online	MTC
72- Metal Binder Jetting process	21/ Online	POLIMI & MTC

# 3.1.2 Opportunities in time of COVID

The coronavirus disease (Covid-19) pandemic impacted the area of education, primarily with the widespread suspension of face-to-face operations at educational institutions in over 190 countries to limit the virus's spread and reduce its effects. Industry or educational entities could not pause capability development so solutions had to be found very quickly. In the difficulties caused by the pandemic, opportunities arose.

Before Covid-19, digital and virtual learning programs were on the rise, and we are now seeing a significant increase in such learning programs, which many younger trainees enjoy. It could be said that the improved learning abilities that emerged from the pandemic may prove to have a favourable long-term effect. The best-practice activities, spanning from the urgent and tactical to the strategic, can help workplace learning programs sustain momentum and benefits while also laying a new basis for effective virtual and blended learning alongside conventional face-toface education. Establishing a learning-response team, safeguarding the trainees in in-person programs, supporting digital learning, experimenting with alternative digital tactics, and practicing and preparing for diverse outcomes are all examples of these actions.

Covid-19 created innovation challenges (and thus opportunities) for both students and trainers who had to adapt training practices to avoid human proximity. Trainers are now experimenting more with virtual learning and adopting new technology such as augmented and virtual reality environments to address this. As an example, it could be mentioned that the manufacturing training is best when it is hands-on, so it will be vital for training providers to discover innovative ways to maintain the same level of teaching, even in the face of the crisis. As a result, manufacturing has become increasingly sophisticated and digital as organizations adopt the technologies (see





Virtual Reality Market Share & Trends Report, 2021-2028 (grandviewresearch.com) and The Impact and Potential of Virtual Reality Training in High-Consequence Industries (trainingmag.com)), they need to stay current. This is evidenced by the rise of Industry 4.0 and the Industrial Internet of Things, or IoT.

Certain trends have been noted. Indeed, aside from academics, educational programs, and assessment, maintaining trainees' motivation has emerged as a critical need during the pandemic period. Also upskilling and reskilling must begin immediately in order for businesses to be in the best possible position moving forward. Learning Management Systems (LMS) make it easier to connect with trainees remotely and at any time by hosting learning content online. They do not, however, always give an assessment zone for example Moodle is an online learning platform where MCQ exams can be taken and scored. They may offer quizzes and auto-grading, but they fall short when it comes to skills and competency. As mentioned above even if the online and blended delivery tools for learning are not new, the Covid-19 pandemic brought them to the forefront. Re-skilling and up-skilling have also become critical for people who have just lost their jobs. Flexible, easily consumable, and industry-relevant courses are in high demand.

Finally, micro-credentials have become a popular choice. These bite-sized course known as micro-learning can be constructed by breaking down a unit of competency and can be completely approved and endorsed by a professional organization. This approach of learning appeals to students because it allows them to focus on and gain the specific skill they desire. This helps learners to upgrade their skills and remain current in fast changing industry. Micro learning is predicted to stay in high demand as a result of these factors.

In conclusion, future students are looking for increased flexibility to access training. This can be either supported by employers as work-based, formalised training with recognised certification or independent training options that are not challenging from a time commitment or financial viewpoint (for example, part-time students made up 81% of Australia's 4.2 million VET students last year). Course learner's expectations have changed and learner preferences include on-line learning, face-to-face or blended (blended learning is a combination approach to delivery of education utilising remote or remote access sessions with conventional, in-person contact hours). The freedom granted by online delivery allows assessment to be accessible, portable, flexible and easily to adaptable. In general, trainees/students can be located anywhere the technology is available, this includes the classroom, library, workplace or even the homeplace. Finally, it is important to mention that there are funding opportunities available with the purpose of enhancing the digitalization of the organizations and companies by updating the existing technologies and offered incentives to higher education – these are available at the national and international level.

# 3.1.3 Classroom learning/ Presential learning

Classroom learning is a presential learning. The learning environment is created within the physical walls of a classroom where students and teacher are physically. In addition, these classes are classified as:

- Lecturing: a type of presential class where teacher talks about a subject for an extended period of time. Little interaction between teacher and students. One-way method<sup>1</sup>.
- **Seminars**: a type of presential class where students take turns to give their input regarding a subject to the class. Students discuss what they have learned from the lecture<sup>2</sup>.
- Workshop: a type of presential class similar to seminars where students speaks and teacher moderate the discussion about a specific subject. Workshop involve more interactive exercises to encourage communication between participants and it can take a whole day or multiple days<sup>1</sup>.

<sup>&</sup>lt;sup>1</sup> https://wintersession.uconn.edu/2020/11/05/online-vs-distance-learning-whats-the-difference/#

<sup>&</sup>lt;sup>2</sup> https://www.studentassembly.org/seminar-vs-lecture-course-vs-class-terms-youll-need-to-survive-college/





In a survey done as part of the SAM deliverable WP 4.3, 5.7,1 % of the survey participants stated that education in AM is taking place in an educational centre. Today, many universities offer part time and full time taught Masters in AM over two semesters. These often include group projects, individual projects and a final thesis. Master studies in AM that mostly last for two semesters which can be taken full-time or part-time. The studies are mostly divided in taught modules, group projects, individual projects, and/or the final thesis.

**Taught modules** topics are delivered in classroom style teaching in the form of lectures and tutorials. The number of contact hours depends largely on the topic of the module and varies throughout the universities. Guidelines on the hours can be found in documents provided by EWF or CLLAIM (see section 4). The assessment of learning outcomes will be done in the form of written examinations, case studies, essays, presentations, and tests. Most universities offering degrees or masters education have AM machines in their teaching laboratories.

In-group **projects**, students work together to solve industrial problems provided by the course director. The project applies technical knowledge and provides training in teamwork and the opportunity to develop non-technical aspects of the taught program. The projects are often supported by external organizations and pose real-life scenarios.

The **individual projects** will be also selected with the course director. The student can demonstrate independent research and thinking.

The multi-disciplinary aspects involved in AM lead to a mixture of training on theoretical aspects and practical/handon activities. Classroom training for MSc students is aimed at introducing the AM processes and their applications, discussing their technical and business-oriented implications for designers, engineers, "makers" and other possible users of this advanced manufacturing technology.

As an example, the topics covered in classroom training of the MSc Additive Manufacturing course held at Politecnico di Milano are:

- Introduction. Layer-by-layer principles. Benefits and limitation of AM. Historical development of AM technology. Generalized AM process chain. Materials and industrial applications: rapid prototyping, rapid tooling, direct digital manufacturing. Process selection, market availability and trends, business opportunities.
- **AM technology: Polymers.** Description and modelling of the main AM processes for polymers. Machines, software issues, post-processing, design for polymer AM.
- **AM technology**: **Metals**. Description and modelling of the main AM processes for metals. Machines, software issues, post-processing, design for Metal AM.
- **AM product verification**. The need for precision metrology. Dimensional and geometrical metrology for AM: limits of tactile and optical measuring systems; volume-based measuring systems: 3D X-ray computed tomography. Surface topography measurement (tactile, optical, or other and analysis methods).
- **AM process monitoring**. The need for precision processing. In-line monitoring for AM: process variables measurement, monitoring approaches, sensor, and data fusion.

Another example for classroom teaching can be seen in the Additive Manufacturing for Space and Aerospace course held at Politecnico di Milano. Classroom training is aimed at a providing deep understanding of all current AM technologies used in high-end industrial sectors. Each manufacturing process for metals (conventional and nonconventional), polymers, composite materials, ceramics, and glass, living cells/human organs is described in detail.





Every process is analysed in terms of main applications and the process which offers ideal performances as well as all associated advantages and drawbacks.

The course subsequently addresses all currently open technical challenges. For example, design aspects and associated design rules for AM, manufacturing challenges which start with raw material procurement and control (powder-screening methods, procurement specification and verification requirements). For the manufacturing process itself, process stability and its monitoring/controlling, most universities offering degrees or masters education have AM machines in their teaching laboratories. Product play the major role. Moreover, space qualification and validation routes are addressed. Lastly, standardization is presented in order to facilitate the market uptake of 3D printing and promote its innovation potential to industrial competitiveness. Lastly, the course provides an outlook on the future developments related to AM, including the 4D printing as well as industry 4.0 developments.

Virtual classes have recently become a necessity due to the limitations imposed by the spread of coronavirus. This has already forced existing courses to temporarily be offered remotely. It is expected that Covid-19 will have a massive impact on future training. Although, training methods have been partially adapted to remote classroom platforms, the contents have been kept the same. However, it is interesting to point out that this contextual situation also opened discussions and the understanding of the role of AM technologies when acing emergency situations and a rapid demand for products commonly produced by other manufacturing methods. Including these discussions in training courses on AM may have the potential to increase trainees' awareness about the strategic role played by AM at national and international level.

Additive Manufacturing teachings are sporadically being implemented in classrooms of both high-school students and undergraduate engineers. At the engineers' degree level, the AM education takes the form of certain classes as a part of a broader curriculum program. As an example, Granta Design has developed resources for undergraduate and postgraduate teaching which are focused on traditional materials engineering courses but includes AM as a growing area for new resources. The ready-made PowerPoint lecture units and associated exercise booklets are made available in Teaching Resources HUB <a href="https://grantadesign.com/education/teachingresources/">https://grantadesign.com/education/teachingresources/</a>.

Customized materials property charts can be created to illustrate the particular point, and copied into PowerPoint, or saved as a project file and opened within the software so that you can annotate the chart in real time during your lecture. The GRANTA EduPack software is also used as the basis for short, hands-on student exercises during classroom sessions, or as 'homework'. The EduPack teaching resources provide such exercises. Students can investigate materials and create reports or posters to prove their learning. EduPack software is available in most universities across Europe teaching materials engineering through campus wide licences. Table 2 provides an overview of the teaching unit content integrated in the EduPack.

AM Principle	Content Unit
Generic Principles of the AM Technologies	Layering Nature
	Forming processes (e.g. melting, sintering)
	Post-Processing

Table 1. Summary of the teaching unit contents supporting the learning of AM technologies principles.





Design for AM	Description of the AM Freeform nature vs conventional subtractive vs other forming manufacturing
	AM Buildability Restrictions
	AM Manufacturability and design alternations
	Topology Optimization and Generative Design enabled with AM
AM in Series Production	Economies of scale vs mass customization
	AM - added value for production
	Additive Manufacturing for the Product development phases and final
	production phases

An internet search for AM training courses (Master and Bachelor) for different organizations across Europe, as well as industrial training courses showed the coverage of the following topics, depending on focus areas:

- •AM Processes for Metals
- •AM Processes for Polymers
- •Engineering and Scientific Principles of AM
- •AM Materials (Plastic/Metal)
- Build strategies
- •Manufacturing Quality (defects, standards, procedures, statistical control)
- Inspection of quality features
- •AM Metallurgy (metallurgical characteristics / Near-net shape manufacturing
- •Post-processing in AM Heat treatment principles
- •Design for AM /CAD
- •Finite Element Analysis
- •Process simulation / Modelling in AM
- •Software in AM
- •Data systems in AM
- •Factory Implementation (Industry 4.0)
- •AM Systems Design
- •Automation and Robotics
- •Critical thinking and problem solving
- •Cross functional teaming and ideation techniques for seeding creativity





## 3.1.4 On-line learning/distance learning

A survey undertaken in WP 4.3 of the SAM project, showed that online education accounted for 27,4 %. However, as mentioned before in section 2.2, a constant growth is expected because of the CoVid 19 spread and the digitalization of education and training.

Online learning is commonly referred to as computer-enhanced learning, computer-based learning, interactive technology and distance learning. Nonetheless, according to bibliography there is a slight difference between online learning and distance learning. On-line learning is considered as non-live teaching. Students are not expected to be available at any specific time or day for classroom instruction from teacher<sup>3</sup>. Students have access to a Virtual Learning Environment (VLE) such as Moodle or Dokeos. The VLE acts as a communication medium and interactive learning tool. Some entities provide tutor support to students undertaking the programme. These tutors are contactable via email or Skype when required<sup>4,5,6</sup>. On the other hand, distance learning implies that students use instructional material (both print and electronic media) and receive instructions from teacher at different times. It could be real-time using Microsoft Teams, Blackboard Collaborate, Zoom or/and similar alternatives or flexibility timed. Thus, students are expected to be available for instruction synchronously sometimes. Work made by students was checked by teacher digitally<sup>7,8,9</sup>. They also often include face-to-face workshops, summer schools or 'residentials' as part of the degree program<sup>10</sup>.

One type of on-line learning is made via virtual workshop. According to Engineering Education Australia<sup>11</sup> the definition of a Virtual Workshop is a structured live online classroom style delivery method for training and professional development. Virtual Workshops are interactive using tools such as break out rooms for discussions, activities based on practical case studies and two-way communication. Virtual Workshops also include a range of reference materials to help participants apply learnings in practice post-training and may also be combined with pre-reading or self-paced study elements to maximize the content covered in the course.

Online learning and distance learning can be divided into different areas: university online courses for Master students, free access online courses, online platforms such as MOOC, and short courses for the industry. Free-of-charge courses provide a lower level of information and are more tailored to the general public. Master courses charging a tuition fee provide in-depth knowledge. Most universities which offer Master courses in AM, also offer programs designed to be undertaken online. However, courses that will be taken online may still require on-site training in laboratories. The courses are divided into different modules and the same topics will be covered as has

<sup>&</sup>lt;sup>3</sup> <u>https://wintersession.uconn.edu/2020/11/05/online-vs-distance-learning-whats-the-difference/#</u>

<sup>&</sup>lt;sup>4</sup> <u>https://www.igi-global.com/dictionary/enhancing-student-agency-as-a-driver-of-inclusion-in-online-curriculum-pedagogy-and-learning-content/67168</u>

<sup>&</sup>lt;sup>5</sup> https://www.thecriticalthinkingchild.com/the-difference-between-remote-learning-e-learning-distance-learningand-at-home-schooling/

<sup>&</sup>lt;sup>6</sup> Moore, J.L., et al., e-Learning, online learning, and distance learning environments: Are they the same?, Internet and Higher Education (2010), doi:10.1016/j.iheduc.2010.10.001

<sup>&</sup>lt;sup>7</sup> https://www.thecriticalthinkingchild.com/the-difference-between-remote-learning-e-learning-distance-learning-and-at-home-schooling/

<sup>&</sup>lt;sup>8</sup> Moore, J.L., et al., e-Learning, online learning, and distance learning environments: Are they the same?, Internet and Higher Education (2010), doi:10.1016/j.iheduc.2010.10.001

<sup>&</sup>lt;sup>9</sup> https://www.aeseducation.com/blog/online-learning-vs-distance-learning

 <sup>&</sup>lt;sup>10</sup> https://www.staffordglobal.org/articles-and-blogs/whats-the-difference-between-online-and-distance-learning/
 <sup>11</sup> https://eea.org.au/insights-articles/what-virtual-workshop





been shown for classroom teaching. Depending on the type of online learning, different learning approaches will be applied. Fact-based learning is mostly related to introductions and free-of-charge courses, whereas project, inquiry or problem-based learning can be more applied to the teaching of Master students.

As mentioned before, the MIT stands out among institutions that provide online learning: video lectures are given and students learn from educational and industry experts via interviews. Manufactured parts are assessed online, and the use of cutting-edge software is foreseen in the future. In order to communicate, a browser-based edX platform is used which includes multimedia, presentations, 3-dimensional part data and interactive and quantitative tools. CAD designs can be saved in a cloud and cost models can be readily accessed. Furthermore, the online accessibility allows for an online knowledge base with supplemental content of AM topics expanding the range of taught topics. The communication between students and peers can take place via an online discussion panel. Further to the MIT University online training platform, several other online training platforms associated with well-known universities such as UDEMY, Alison, Coursera and EDX offer a range of non-specialist /specialist training courses.. Furthermore, the European Union provides free online courses covering the basic topics to provide a wider understanding of AM (see chapter 5 – European Activities). Those people interested in AM can also access knowledge via online handbooks, webinars (often provided by AM vendors) and blog posts.

# 3.1.4.1 In-use On-line learning platforms

## 3.1.4.1.1 3DExperience by Dassault Systems

The 3DExperience is an overall business platform that is database-oriented and allows a collaboration between different shareholders who have been granted access. The platform is focused on various professional roles for different technology sectors and depending on the selected and/or purchased role, in-apps can be used to guide through the user through a process.

In the case of AM, it covers the whole process chain and can be applied throughout the learning process. The platform is mainly aimed at engineers and designers but also at students to provide a hands-on learning platform that poses a step-to-step guide through the AM process chain. The platform is accessible for private purposes, companies or public cloud. Hence, one provider, such as a university, can grant access to different shareholders (students) to work individually or in teams on AM projects. Theoretically, a student group can apply a real-life case study by considering different roles in a company. The platform is based on a PLM (Enovia), so users, permissions and version control management are quite easy. The initial configuration is similar to creating a team in Teams.

Four different applications can be chosen: CATIA to create a functional generative design, Delmia to simulate the build planning process during Powder Bed Fusion, Simulia to carry out AM manufacturing simulations and CATIA2 to create virtual to real shape morphologies. Depending on what is needed by the students, they chose an application or go step-by-step through the process chain. Going through the whole process chain helps the student to work with AM in an overall approach. Within CATIA the design and optimisation of AM parts can be studied, whereas Delmia is a more process-oriented tool focusing on the knowledge of the build process. Simulia and CATIA 2 focus on the process variables and their influence on the part within the process but also the influence of post-processing strategies. The single apps simulate a real-life process chain, and the 3D experience software allows the students to work in a real-life environment that is also used in industry today. The platform is used to roll out the Project Based Learning (PBL) methodology. People can use different tools and methodologies within the platform to develop new AM products and get familiar with different software programs.





# 3.1.4.1.2 Ansys Learning Hub

Ansys offers a web based online learning hub with training resources to tackle current projects and develop opportunities to enhance the AM skills, particularly for the AM design and simulation engineer. It is a subscriptionbased service, with access to a wealth of resources including classroom courses scheduled globally, virtual courses in all time zones, self-paced video courses, learning paths to guide the course selection, dedicated learning rooms for questions and discussion, and detailed training materials. Specifically, the current courses for developing AM skills through Ansys software are:

- Introduction to Ansys Additive Prep. The target audience are engineers, designers and machine operators working with metal printing machines. The teaching methods consists of lectures and computer practical sessions to validate acquired knowledge. "Ansys Additive Prep" teaches the workflow inside Additive Prep software, from part import to export of build files containing all necessary information for the printing machine and/or for the printing simulation. In this course, the trainee learns how to find the optimized orientation to print a part, on how to automatically detect the regions which need support; the way to create and define the supports parameters are presented in the lecture file. Trainees learn where to input the printing machine parameters for build file generation. Finally, the course presents the additive manufacturing simulation's next step: export build file and use it in Workbench Additive or in Additive Print products. This course teaches where to define the supports parameters, how to define the machine parameters. A training certificate is provided to all attendees who complete the course.
- Introduction to Ansys Additive Print: In this course the trainees learn about: the DMLS process, the calibration process, solve advanced thermal analysis problems, predict distortion, differentiate the strain mode options, generate the geometry-based support, chose the parts build position, chose the scan pattern, visualise and evaluate the print results. The target audience are Engineers, Designers and Machine operators working with metal printing machines. The teaching method includes lectures and computer practical sessions to validate acquired knowledge. A training certificate is provided to all attendees who complete the course.

# 3.1.4.1.3 Granta Education Hub

Granta Design develops teaching and student resources as well as materials databases and educational software using sophisticated tools to support the teaching of materials selection, design, and sustainability. The approx. 350 teacher and student resources are made available for free via the Granta Education Hub website on <a href="https://grantadesign.com/education/teachingresources">https://grantadesign.com/education/teachingresources</a>.

The types of resources include presentations, exercises, case studies, papers, video tutorials. The lecture unit "Manufacturing" covers the fundamentals of materials science and related processes which should form the basis for any AM training. The teaching units consist of: Materials and Shape, Material selection, Manufacturing process and cost, etc. The teaching resources are translated into 8 languages.

# 3.1.5 Practical Activities

An important aspect of training in the field of AM is related to hands-on activities and lab visits. The former can be organized and implemented in different ways. As an example, in the framework of the Master Bosch Industry 4.0, organized by Cefriel and Politecnico di Milano for Bosch Italia, the trainees have the possibility to experience all the steps from the design of the part to the slicing, preparation of the g-code and final printing. This makes the trainees aware of the practical issues related to 3D printing and its industrial potential. It also allows them to put in practise





the principles and concepts learned during the course. At Politecnico di Milano, a classroom equipped with several 3D printers for polymers that can be used directly by the students is available at the Department of Mechanical Engineering .

Lab visits are important too, as they allow trainees to see and touch real parts, industrial systems, and research prototypes. Students can learn about ongoing research and development projects to get a better feeling for of the current state-of-the-art but also deal with open issues and innovative solutions not yet on the market.

Within the educational and academic world, AM has a strong presence in the laboratory and workshop areas. With the uptake of the desktop 3D Printer, AM equipment was made affordable for small entities to be owned and operated. This generates two major advantages for AM education.

First, laboratories with other than AM research activities, can leverage the manufacturing capacity of their desktop printers and print parts for their research activities. Secondly, real-time demonstrations of how 3D printed parts are considered the most valuable and effective way to introduce AM as a new technology. This out-of-the-classroom and live alternative introduction aims to urge students to actively get involved and engage in learning efforts for the AM technologies. AM laboratory activities usually aim to educate by demonstrating:

- AM part forming
- AM machine operations (feedstock e.g. powder loading and unloading)
- AM post-processing processes

## 3.1.6 AM Qualification and Diplomas

An AM Qualification is currently the most popular official competence validation in the European industry. The institutions that provide AM Qualifications are either AM training centres (authorized or not authorized - by for example EWF) that also provide relevant training for the participant to obtain the required AM understanding or assessment centres that validate the examinee's AM knowledge and skills.

In the academic world AM education does not have a distinct certification among the major engineering degrees. It comes as a minor or a specialization within the major disciplines and engineering diplomas. The engineering student can either select a series of available AM courses in their faculty, to enrich their understanding in the AM processes or continue its postgraduate studies with a Master of Science or PhD in AM. Additional AM certifications that are provided within universities are professional Masters of Engineering or graduate credit certificates. This type of AM education and certification are brief (one-year) and commonly have a digitalized character such as online courses.

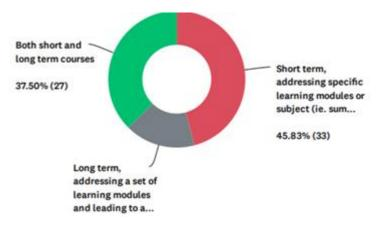


Figure 3: Length of the AM courses





The content of all the AM qualifications has the tendency to be highly specialized and targeted to thematic axes that range from Design for metal AM to AM machine operations and AM powder handling.

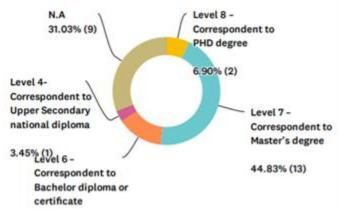


Figure 4: Targeted EQF Level

# 3.1.7 In-company training/ on the job training and Internship in company

In company training or on the job training is referred to a practical approach or training course to acquire new competences and skills needed for a job delivered by the company to a targeted worker<sup>12</sup>. On the other hand, internship in company is defined as a short-term work experience offered by companies for student to get some entry-level exposure to a particular industry or field where student develops hard and soft skills<sup>13</sup>.

Many companies within the AM field offer short courses on AM topics. As short courses usually aim at a wider audience, the topics often include:

- Feasibility of part designs
- Implementing AM
- AM processes
- Materials in AM
- Cost calculation of AM Parts
- Part quality (properties and tolerances).

Short courses are often provided by service or technology providers. Furthermore, engineers will receive special training for process validation, maintenance, troubleshooting, software, cost estimation, health, and safety, as well

<sup>&</sup>lt;sup>12</sup> https://www.valamis.com/hub/on-the-job-training

<sup>&</sup>lt;sup>13</sup> https://www.themuse.com/advice/what-is-an-internship-definition-advice

SAM – Operational guideline on the context and training tools Project No. 601217-EPP-1-2018-1-BE-EPPKA2-SSA-B





as planning and executing 3D scanning and printing. A course example from TUV Sud can be seen here: <a href="https://www.tuvsud.com/de-de/store/academy/technical-trainings/additive-manufacturing">https://www.tuvsud.com/de-de/store/academy/technical-trainings/additive-manufacturing</a>

A training program has been developed by the European Welding Federation <u>https://www.ewf.be/additive-manufacturing</u>, in which different contexts are taught depending on different job profiles. These profiles are classified as follows:

- Direct Energy Deposition DED (wire plus arc) Operator
- DED (laser) Operator
- Laser Powder Bed Fusion Operator
- DED (wire plus arc) Engineer
- DED (laser) Engineer
- LPBF Engineer
- Designer
- Inspector

Another provider of an AM training program is PM Life <u>https://www.pmlifetraining.com/about/about-pm-life</u> which has been developed by the European Powder Metallurgy Association. The program is aimed at developing the future of Powder Metallurgy. People can choose and select different modules or can attend a full programme. The courses last one week and take place in different locations around Europe. An internship in a factory or university is proposed at the end (three weeks). Finally, a certificate is awarded. The following topics are covered.

- Press and Sinter
- AM
- Powder and Hard Materials

As far as courses for professionals are concerned, both training internally and externally is carried out. Most of the examples mentioned above (such as Master in AM (Milan); Università di Udine; Master in AM (Rina Consulting) and AM Engineer training (MTC)) are involved in externally training the professionals in Universities or training organisations (such as the EWF). On the other hand, some external organisations deliver internal courses to industry (such as Progetto Formativo AM Advanced (Confindustria Firenze Formazione for Baker Hughes, a GE Company). Within the framework of the Master Bosch Industry 4.0, organized by Cefriel, Politecnico di Milano for Bosch Italia, some training modules on AM were held in the Company, whereas other modules were held in the University. In particular, providing part of the course externally eases the inclusion of lab visits, hands-on sessions internally and direct experience with state-of-the-art research in the field carried out by the Institute. Internal training on the other hand has the potential to customize training content with respect to the needs of the company itself. In-house training may be supplied by machines vendors who provide on-site specific machine or technology training.

## 3.1.8 Blended learning

The definition of blended learning, which is the mixture of learning techniques, has been investigated over the years and it was found that in a broader sense, all above mentioned learning contexts can be (one way or another) regarded as blended learning techniques. Blended learning is the interaction between face-to-face and online





teaching. Hence, online teaching (3.1.4) could be mixed with practical activities (3.1.5.). The teacher is free to choose which method, combination and their ratio might be appropriate to tailor the needs of the learner's group. Furthermore, blended learning aids a rapid adaptation of trends in terms of learning styles but also quick integration of new online learning tools. This is regarded as a real advantage especially in an age in which digitalization progresses quickly and the professor needs to stay on top of the developments.

There are several teaching methods that can be employed in blended learning:

- Face-to-face (traditional student-teacher)
- Rotation (students go from one station/activity to the next)
- Flex (students control their learning path professor acts as mentor)
- Gamification (including game play elements: for example: students compete and jump from level to level)
- Online lab (entirely online learning to deepen knowledge)
- Self-blend (engage the interested students in white papers, blogs, video tutorials etc.)
- Online learners (self-directed learning while the professor, trainer or teacher acts via for example video chat).

# 3.1.9 Overview of the Presented Learning Contexts

As has been shown in subsection 3.1.1 until 3.1.9, different learning contexts are currently provided for AM training. The type of learning context depends on the specific course details. Table 2 provides a summary of recommendations with constraints and their potential assessments are shown.

Type of Learning contexts	Advantages	Constraints	Recommendations for being applied in AM training	Assessment
On-line learning/Distance learning	Easily accessible	All virtual – no hands-on Additional equipment could be necessary (e.g. Oculus Rift for VR)	For the future combined with in- company or teaching facility approach.	On-line tests; multiple choice; essay. Feedback exercises
Classroom learning/ Presential learning (Lecturing/Seminars/Workshop)	Established method	Fact-based learning, effectivity of lecturing is lost after 15-30 minutes.	Needs to be combined with hands-on teaching experience. Triggering activities must be included (polls, brainstorming, summarizing act.)	Multiple choice; essay; problem based.
Laboratory (practical activities)	Hands-on learning;	Equipment in laboratory	Needs to be combined with a	Fulfilment of lab study; problem

Table 2: The summary of recommendations in applying learning contexts in AM training.





	needs to be combined with classroom		lecturing etc. Activity.	based; group work; practical.
Internship in companies for students or In company training/on the job training for workers	Hands-on learning, training in a research or industrial environment	Often focused on single industry or process which limits an overall approach in AM.	Should be carried out with an on-line or classroom activity to give a full overview of the topics.	Practical;
Blended learning (combination of presential and online/distance learning)	Could reach everyone; allows quick adaptation for new tools and learning trends; low cost; adaptation to learners needs.	Learner characteristics need to be examined beforehand to cater for the needs. Learning outcomes should be defined beforehand.	Is a good opportunity to deal with theoretical content and practical approaches (tutorials /machines).	Online testing; Lab studies; group work; multiple choice; depending on how blended learning is integrated. (Flipped classroom)

# 3.2 Current state of training tools in Additive Manufacturing

# 3.2.1 Teaching Factory Paradigm

The Teaching Factory (TF) paradigm utilizes education and training from the individual needs of both the academia and the industry side. The direct communication of university engineers and industrial stakeholders is established to perform a collaborative task (6) These two sides are tackling a shared problem of engineering while having separate end-goals, as presented in Table 3.

#### Table 3: Objectives of Teaching Factory

Objectives of Academia	Objectives of Industrial Partners
Technical Expertise	New solutions
Practise Knowledge	Decision support
Real-life imposed problems	Out-of-the-box approaches
Proof-of-concepts	Task Outsourcing

The different goals can be achieved by a symbiotic relationship between academia and industry in which the teaching factory acts as the channel of communication and a catalytic factor. As explained by G. Chryssolouris et al <sup>13</sup>, the





Teaching Factory follows a two-way knowledge transfer channel, where manufacturing topics are the basis for new synergy models between academia and industry. Novel ideas and solutions are exchange from academia and industry for balancing the time and cost required for learning and testing solutions to manufacturing problems and deepening the knowledge of industry and academia through production innovation or real-life problems (Figure 5, left). There are two operational schemes: "factory to classroom" and "academia to industry". The "factory to classroom" concept aims at transferring the real manufacturing environment to the classroom while the "academia to industry" concept aims to transfer the knowledge from academia to industry (Figure 5, right).

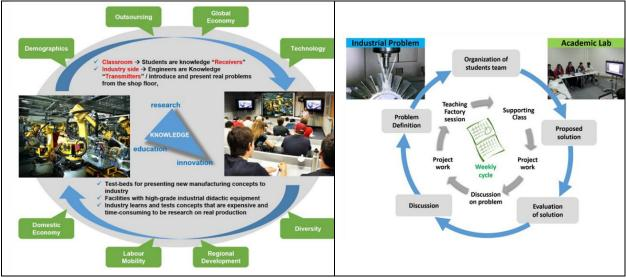


Figure 5: (Left) The Teaching Factory concept; (Right) Teaching Factory cycle for knowledge transfer<sup>14</sup>

Since TF tools are mostly digital, the barriers of distance are eliminated. This model can be applied to a global level within the university and the industrial shop floor being separated.

To do so the TF approach acts as a two-way channel: it can be implemented from the factory towards the classroom and from the laboratory towards the production floor. The three main applications when it comes to Teaching Factory are:

- 1. Academic learning
- 2. Professional learning
- 3. Societal learning

The AM TF is to be used as a training tool with a purpose of exchanging expertise from the industry towards the academia and vice versa (7). The objectives of the AM TF are:

a. Provide technical knowledge and specialized education to engineering students to in order to better educate and upskill the future AM workforce.

<sup>&</sup>lt;sup>14</sup> G. Chryssolouris, D. Mavrikios, L. Rentzos, "The Teaching Factory: A Manufacturing Education Paradigm", Procedia CIRP, Volume 57, 2016, Pages 44-48, ISSN 2212-8271, https://doi.org/10.1016/j.procir.2016.11.009.





b. Improve the technology readiness of new AM related technologies and accelerate the adoption of AM production in the industrial sectors.

The implementation process of the AM TF requires two parties. The first one comes from the industrial world. This party of the AM TF model brings a real-life production problem to be resolved or a new development to be carried out. The industrial party also has the AM equipment and the actual production of the AM component.

The second party consists of members from the academia community. This side of the party provides the analytical solution for the problem to be talked or the research for the needed developments.

With the completion of the AM TF both parties benefit as the industrial side will have advanced its production and the academic side will have gained valuable insight and experience.

## 3.2.2 Serious games

Serious games that is, (digital) games used for purposes other than mere entertainment. The starting point is the serious games concept itself, and what the actually means. Further, serious games allow learners to experience situations that are impossible in the real world for reasons of safety, cost, time, etc., but they are also claimed to have positive impacts on the players' development of a number of different skills. Subsequently, some possible positive (and negative) impacts of serious games are discussed. Further, some of the markets such games are used in are considered here, including, military games, government games, educational games, corporate games, and healthcare games (see Serious Games: An Overview (diva-portal.org)). They describe the use of game engines for non-game related applications. Meaning, that games will be used for the training, advertising, simulation, and education. The power of games to captivate the user is used to acquire new knowledge and skills. A growing number of schools is offering game arts degrees such as Bachelor and Master of Fine Arts and/or Bachelor and Master of Science depending on the topics that are chosen. Susi et al. (8) describes serious games as a fun way to learn about serious issues in manufacturing. For example, audio and visual instructions can easily be applied to guide a user through assembling a new product for use or providing routine maintenance or even emergency repair. Many applications currently involve pre-procedure routines in the medical environment, simulations to manage phobias and teaching math problems. Entertainment has been proven to be an effective way to share and transfer knowledge.

In terms of AM teaching, a multiplayer mode could be developed to allow different learning groups take on different roles in the AM process with for example interactive platforms. Another example in which serious games have been applied successfully is the immediate use of real-time engine application which has been created by taking CAD data, reformatting, and reducing it (9). Real-time visualization can help for example a process engineer to understand the AM machines and environment better.

A recent example of an AM "serious" game is a video game dedicated to the discovery of Metal Additive Manufacturing. It is called "AddUp Adventure" and has been launched in 2019 by AddUp. The game acts like the "SIMS" and is set in an 3D environment and exploits dialogues with non-players, environmental narration, non-linear exploration phases, collection of objects, mini-games and fact-based learning. It is assumed that the AddUp Adventure helps learner's involvement and helps to train people with a non-technical profile. In addition, there are some quizzes related to AM thorough the website (https://mcqpoint.com/mcq/additive-manufacturing/, https://aaq.auburn.edu/node/1549, for example).





# 3.2.3 Augmented reality

Augmented Reality (AR) is a technology that allows virtual elements to be superimposed onto our vision of reality. This is achieved through the use of digital visual elements, sound, or other sensory stimuli delivered via technology<sup>15</sup>. This technology can enable teachers to show virtual examples of concepts and add gaming elements to provide textbook material support. This will enable students to learn faster and memorize information.

AM programs combining augmented reality/virtual reality (AR/VR) and AM can currently only be found in the United States of America. The University of Arizona offers an 8-course certificate program, online or in-class which will lead to a minor in AM (https://ami.arizona.edu/courses). Topics will include:

- AM process simulation
- Physics based modelling using Unity3D game engine
- Evaluation of trainees based on time, accuracy, and human factors
- Cognitive perception supported by immersive experience using VR/AR equipment
- Visualization and haptic feedback
- Digital twins and machine learning for process modelling and control
- Cyber-physical security and infrastructure

A learning resource for augmented reality and 3D printing has been developed by 3D Bear. This company works on remote learning resources combining immersive technologies and inspiring pedagogic content for the best learning results. Augmented reality ("AR"), virtual reality ("VR"), 360-photos, scanning & 3D printing. Professional development, implementation, and workshops.

#### https://www.3dbear.io/

The paper "Augmented Reality Interfaces for Additive Manufacturing" (10) explores potential use cases for using augmented reality (AR) as a tool to operate industrial machines. As a baseline they use an additive manufacturing system, more commonly known as a 3D Printer. They implement novel augmented interfaces and controls using readily available open-source frameworks and low-cost hardware. Their results show that the technology enables richer and more intuitive printer control and performance monitoring than currently available on the market. Therefore, there is a great deal of potential for these types of technologies in future digital factories.

Other experiences related to Virtual reality are mentioned in "A Virtual Reality Application for Additive Manufacturing Process Training" (2015). This paper presents an extensible software application that simulates an AM process in a Virtual Reality (VR) environment. The application parses machine component movements and printed segment attributes from G-code files exported from the MakerBot® Computer Aided Manufacturing (CAM) software. Position, speed, and type of movement are used to simulate the physical machine movements. A print "segment" is created at the start and end positions of a print movement. Color-coding segment attributes and modifying their size and shape establishes a visual relationship between terminology for a print setting and its representation in the virtual environment. This visual relationship between printed segments and print settings makes it easier to learn the 3D printing process and associated terminology. Novice and expert users can modify

<sup>&</sup>lt;sup>15</sup> https://www.investopedia.com/terms/a/augmented-reality.asp

SAM – Operational guideline on the context and training tools Project No. 601217-EPP-1-2018-1-BE-EPPKA2-SSA-B





print settings in the virtual environment before and after printing a prototype. Identifying and fixing a mistake in the virtual environment reduces the time and cost to print a part with the desired quality.

# 3.2.4 Project-based learning

Inductive teaching methods include inquiry-based learning, problem-based learning (PBL), project-based learning (PjBL), case-based teaching, and just-in-time teaching.

The problems/projects are designed to be representative of authentic problems, which have been shown to motivate students, maintain their interest, and actively engage them in learning. PBL learning approaches have been found to improve the development of critical thinking and problem-solving, and to enhance understanding of critical engineering concepts.

The central principle of the PBL approach is that students' fulfilment of learning objectives is accomplished through the solution of an open-ended problems, rather than through a deductive presentation of information. The problem, which is carefully designed to be authentic and reflective of professional practice, serves as the motivation for learning the content. Students work in small groups to solve the problem by first identifying what they already know, what they need to know, and how and where to access the information that will assist them in solving the problem. The problems are used as an opportunity for students to acquire the desired knowledge while simultaneously enhancing their problem-solving skills and their competency for self-directed learning. Simply providing students with an open-ended problem is not considered true PBL. The instructor must guide the learning process while also leading students through reflection and debriefing at the conclusion of the experience. An example for an AM course could be:

- Explain the capabilities, limitations, and basic principles of alternative AM technologies.
- Evaluate and select appropriate AM technologies for specific design-manufacturing applications.
- Explain the fundamental causes of errors and irregularities in AM parts.
- Apply AM techniques to a challenging design and manufacturing application.
- Identify, explain, and prioritize some of the important research challenges in AM.

An important aspect of training in the field of AM regards hands-on activities. In this field, teamwork projects have various possible benefits. On the one hand, they allow the trainees to directly experience the several potentials of the AM technologies. In addition, they consolidate the achievement of expected learning outcomes via hands-on sessions and working with real data and products. Moreover, they foster team working skills in multicultural and multidisciplinary environments, since AM courses commonly include trainees with different backgrounds.

The following example regards a laboratory and teamwork activity in the framework of the Additive Manufacturing for Space and Aerospace course held at Politecnico di Milano. The students of the course were asked to redesign for AM real space component, the support that connects the reaction wheels for attitude control of the ION Cubesat Carrier, a new version of a small spacecraft originally designed by D-Orbit, an Italian start-up (<u>https://www.dorbit.space/</u>) for last mile delivery and positioning of CubeSat satellites. For this version of the spacecraft, D-Orbit is directly working with ESA, and their technology will also be employed for ESA's Clean Space initiative on in-orbit servicing and active debris removal.

All teams were asked to minimize the weight of their redesigned support, comply with the mechanical requirements of the structure (static assessment and modal analysis) and optimize the manufacturability. The winning team





composed by four students won the competition by presenting a design that allows them to achieve the highest weight reduction (-65% with respect to the original weight of the component) in compliance with all the mechanical and "printability" requirements. At the end of the project, the participants were engaged in a final presentation day.

As another example, in the framework of the MSc Additive Manufacturing course held at Politecnico di Milano, students carry out a teamwork project where they are asked to design for AM and print with Fused Deposition Modelling parts that must comply with imposed functional requirements and maximise some given objective function. Two examples of projects in part years include the production of toy cars that were then tested during a competition among all the teams (cars had to travel the longest distance down from a ramp) or bridges tested in a competition too (bridges had to support the highest weight without collapsing).

All these project activities allow the students to learn new SW tools: for topological optimization, build preparation, processes, simulation, as well as use 3D printers, to apply most of the learned concepts in practise and to experience the actual potentials and limitations of AM methods. The competition has the benefit of strengthening the commitment of students and foster their interest for in training topics.

GRANTA EduPack software is a suitable resource for student carrying out project and problem-based learning as it offers both as a comprehensive information resource and software tools such as materials selection, Eco Audit, and other modelling tools to solve materials-related problems. These projects could be anything from short exercises within an introductory course (examples are provided in the GRANTA EduPack teaching resources) to extensive final-year design projects or even masters-level research projects (using the in-depth data in the EduPack Level 3 database).

# 3.2.5 Case studies

A case study is an account of an activity, event or problem that contains a real or hypothetical situation and includes the complexities you would encounter in the workplace. Case studies are used to help students see how the complexities of real life influence decisions. Analysing a case study requires students to practice applying their knowledge and their thinking skills to a real situation<sup>16</sup>. To learn from a case study analysis students will be "analysing, applying knowledge, reasoning and drawing conclusions" (Kardos & Smith 1979).

The inclusion of case studies in the training has been of great importance for both university level courses and courses for professionals. As an example, in the framework of the Additive Manufacturing for Space and Aerospace course held at Politecnico di Milano, real-life case studies (mainly from the space and aerospace domain) are presented once the student is fully aware of all currently available technologies, their benefits and drawback, and the main open challenges. The objective of the course is to provide the student with a current industrial implementation approach of AM on high-quality products. End-to-end design/manufacturing processes of real spacecraft, satellites, rockets, or aircraft parts are shown. Starting with the design/topology optimisation (bionic design), moving to the selection of the ideal AM technology up to the optimisation of the process parameters, the mechanical characterisation (static, fatigue, microstructure, NDI, computer tomography, eddy current, etc.) and the production of a breadboard to be full scale tested and then flown into orbit. Moreover, the course provides case studies and examples of failure investigations on real components.

<sup>&</sup>lt;sup>16</sup> https://www.student.unsw.edu.au/writing-case-study-report-engineering





# 3.2.6 Lectures by AM Experts

The multi-disciplinary aspects involved in AM typically impose to involve experts in different fields giving lectures on specific topics. This approach has been followed both in MSc courses and courses for professionals. As an example, the MSc Additive Manufacturing course held at Politecnico di Milano foresees lectures of faculties that are experts in different fields (manufacturing processes, quality engineering and data analytics, metrology and measurements, etc.) together with seminars held by invited experts from industry or from other research groups. Seminars are highly appreciated by the students as they allow the trainees to get in contact with industrial viewpoints, real implementation experiences, challenges, and opportunities. Seminars from experts are also effective in showing the current state-of-the-art adoption of AM technologies in nowadays industry and they impact on societal and economic growth aspects.

The Additive Manufacturing for Space and Aerospace course is held at Politecnico di Milano represents a different example, as the course if fully held by Tommaso Ghidini, Head of the European Space Agency (ESA)'s Structures, Mechanisms and Materials Division. In this case, MSc students have the opportunity to get in contact with one of major EU experts in the field who transfers his very applied and practical approach on AM related topics and issues to the trainees. As an example, after successfully completing this course, the student is supposed to be able to:

- Identify trends, technologies and key methodologies related to digital and additive manufacturing for high-value-added products (Applying Knowledge).
- Develop new ideas and solutions in emerging industrial businesses. In fact, Additive manufacturing is one of the more active playgrounds for new solutions, innovative ideas and start-ups. (Applying knowledge and making judgements)
- Interact in a professional, responsible, effective and constructive way in a working environment. The project work will allow all the students to interact in a multi-disciplinary environment. In fact, the project team will mix students in management, mechanical, design, automation and physics engineering (Team-working and communication abilities).

Additionally, in the framework of courses on AM for professionals (at least for engineers and managers), lectures are commonly held by different experts in their specific fields, ranging from material science to laser- and electron beam-based processes, design for AM, quality control and material testing, metrology, simulation, data analytics, life cycle costing, etc. As an example, the LILIAM – Lifelong Learning in Additive Manufacturing - project (https://www.liliam-project.polimi.it/), a team of eight international partners from different EU countries was put together to develop a lifelong training programme for professionals (product and process engineers and managers) combining several different expertise to provide a comprehensive and multi-disciplinary learning path. LILIAM aims to include lectures on the following topics: 1) Materials for additive manufacturing, 2) Additive manufacturing processes, 3) Product design and optimization, 4) Modelling and simulation, 5) Process monitoring and control, 6) Post processing / hybrid processes, 7) Control, qualification and certification, standards and IPRs, 8) Lifecycle assessment, lifecycle costing, 9) End of life and recycling of materials.

# 3.2.7 Simulation software

The simulation software allows to design the additive manufacturing in a more predictable way to reduce the trialand-error approach, save cost and time and allows more innovate products. There are several software products to improve the design and processing in AM. Figure 6 shows the most popular software products used for AM. These





software products can apply to simulate the printing process, predict distortions and compensate them or improve the support strategy predict the part accuracy, as examples<sup>17</sup>.

Additive Works Adobe Altair Engineering Altair Engineering Altair Engineering Autodesk Autodesk Dassault Systèmes Desktop Metal DTU e-Xstream GeonX GravitySketch MSC ParaMatters Inc. PTC Sigmone	Amphyon Photoshop CC Inspire SIMSOLID Inspire Print3D Project Shapeshifter Within Medical Tosca Structure Live Parts TopOpt Digimat Virfac GravitySketch Simufact CogniCAD 2.0 GENERATE	Simulation-based process preparation software for metal poweder bed fusion 3D design tools and color management Topology optimization Meshless topology optimization Simulation-based process preparation software for metal poweder bed fusion Browser-based tool for generating geometric shapes and exporting them for 3D printing Lattice structures for orthopedic industry, porous coatings for implants Topology optimization for FEA packages including Abaqus, ANSYS, and MSC Nastran Generative design and topology optimization software Topology optimization Material simulation tool Material and process simulation VR-based modeling Metal AM build simulation Topology optimization Topology optimization
Siemens	NX	High-end CAD that integrates topology optimization, lattice structures, and support generation

Figure 6: (Left) Company, (Center) name and (Right) description of more widely used software products (Wohlers Report 2021).

# 3.2.8 Educational videos and animations

Educational videos and animations are tools used as a visual aid to facilitate learning. They are used by educators to make the content engaging, easy to understand and emotionally accessible to all kinds of students. These resources allow to explain complex ideas in a simple way. They keep learners focused on the content and create a distinct experience that learners are more likely to remember<sup>18,19</sup>.

There are several examples of educational videos and animations on the web explaining additive manufacturing processes in a different level of complexity, such as introductory videos (https://www.youtube.com/watch?v=EHvO-MIZAIM from GE Additive, https://www.youtube.com/watch?v=qoBU0r7pT84 from Bracken Media, https://www.youtube.com/watch?v=t4S0mKjXtT4 from Additive Manufacturing Media) or more specific videos and animations related to а particular process such as Laser Powder Bed Fusion (https://www.youtube.com/watch?v=VgjtuFxGio4. from SLM Solutions NA, Inc) or Multi Jet Fusion process (https://www.youtube.com/watch?v=sUjyKOilhwg from Protolabs).

## 3.3 Overview of the Learning Tools

As has been shown in subsection 3.2.1. until 3.2.6., different learning tools can be applied for AM training. The type of learning tool depends on the specific course characteristics. In table 4, a summary of recommendations as well as constraints and their potential assessments are shown.

<sup>&</sup>lt;sup>17</sup> <u>https://fluidcodes.com/software/additive-manufacturing-simulation/</u>

<sup>&</sup>lt;sup>18</sup> https://elearningindustry.com/video-learning-animation-styles-and-best-practices-to-follow

<sup>&</sup>lt;sup>19</sup> https://elearningindustry.com/how-animation-based-learning-can-benefit-online-courses





#### Table 4: recommendations in applying learning tools in AM training

Type of Training tool	Advantages	Constraints	Recommendations for being applied in AM training	Assessment
Teaching Factory	Hands-on learning experiences. Brings industry closer to academia. Hands-on teaching	Depends heavily on the infrastructure.	Should be used in conjunction with other "traditional" learning activities.	Problem-based; group work;
Serious games	Problem-solving, Fun, In line with digitalization	No hands-on experience.	Complementary to other teaching activities such as classroom and laboratory.	Practical, interview
Augmented reality	In-line process learning;	Currently only available for a few processes and variables. No hands-on experience. Virtual.	Should be used in conjunction with other "traditional" learning activities or teaching factory.	Practical, interview
Project (Project based learning (PBL))	Can be carried out along with the training. Students get to see the whole process chain. Equally valuable for all people. Easily adjustable project sizes.	Will have to be developed for the whole course.	Strongly advised as people can learn from learning by doing and applying the 3D printing process chain.	Individual; interview
Case study	Allows to implement the obtained knowledge.	Depending on case study – hands-on experience might be missing.		Essay: problem based.
Lecturing	Easy to get an overview of knowledge from all students.	No hands-on experience. Targets mostly students or pupils.	The documentation of the working materials is out there.	Multiple choice, Essay, interview.





	Face-to-face. Easier approachable.			
Simulation software	Used in AM simulations, Students get hands on experience at running set simulation exercises and talk to trainers for guidance	Students need to all get to the same level to be able to practice simulations and have access to tools		Q&A, Practical exercises
Practical activities	Hands-on learning experiences. Needs to be combined with classroom	Need equipment, software or materials	Needs to be combined with a lecturing etc. Activity.	Problem based; group work; practical.
Group work	Cooperative learning, students develop skills such as problem solving, negotiation, conflict resolution, leadership, critical thinking and time management.	Time-consuming	Appropriate to expose students to diverse ideas and approaches	Problem based, practical or theoretical
Educational videos and animations	Excellent to explain complex content. Emotional learning boost retention and grab attention of students	Customized animations are cost-consuming	Complementary to other teaching activities such as classroom and laboratory.	Practical, interview





## 3.4 European AM projects activities supporting AM Learning and Training

A number of European projects have been leveraged to assist in developing Sector Skills for Additive Manufacturing with both a foundational and guidance context. This section covers a list of project representing a most significant predicate effort but is non-exhaustive in scope. A further list can be funded in the AM Observatory, since 2019 (https://skills4am.eu/amobservatory\_projects.html).

Admire (Alliance for aDditive Manufacturing between Industry and univeRsitiEs): Admire was an alliance between AM companies, universities and students that responded to an industrial need: *the qualification of the AM workforce*. A European Metal AM Master degree was developed that is according to level 7 of the European Qualification Framework.

https://admireproject.eu/summary.html

**3D Prism**: 3D Prism has developed a "Massive Open Online Course (MOOC)" which is available for public use. The course covers basic aspects and different AM technologies, materials, process parameters, CAD/CAM tools and maintenance topics. The course is available for everyone online and knowledge will be tested via Quizzes. https://versal.com/c/jppgwv/3dprism-mooc

**Metals** – MachinE Tool Alliance for Skills. The metal project was concerned with the preparation of skills needed for an AM Operator at EQF level 5. An online course has been developed which provides a curriculum for 3 different sector. Firstly, AM units – covering all aspects of AM processing from design to post-processing. Secondly, Workprocess oriented units in which acquiring contracting skills to maintenance skills will be provided. Thirdly, entrepreneurship units in which marketing, leadership and other aspects are covered. Skill examination takes place through an online test from which 80% of the answers need to be correct.

#### 3DP – Training in 3D Printing to Foster EU Innovation & Creativity

This European initiative has provided written guidelines on short course topics, trainer guidelines, courseware and case studies in order to successfully improve the skills of students. Furthermore, a 3D printing e-learning platform has been developed which is available in 6 languages.

https://3d-p.eu/

#### **CLLAIM – Creating Knowledge and Skills in AM** – currently running

CLLAIM is concerned with developing an AM qualification system by establishing a qualification body, different qualifications for different roles, innovative training packages, Recognition of Prior Learning (RPL) models and a pedagogical kit for trainers focused on work-based learning methodologies.

http://cllaimprojectam.eu/

#### PAM2 – Precision Additive Metal Manufacturing – currently running

PAM 2 aims at drastically improving the precision of metal AM processes by tackling the three principles of robustness, predictability and metrology, and by developing CAE methods that empower rather than limit AM design. The project has provided a high amount of research paper resources as it looks at 15 interconnected research projects for Early Stage Researchers. Furthermore, a YouTube series has been developed in order to guide interested people through the topology optimization modelling process in AM. https://pam2.eu/





#### **EIT Manufacturing Projects:**

**EIT-AddManu**: EIT-AddManu will develop an online "AM Teaching Factory" in which learning nuggets from teaching AM in higher academic and industrial education will be provided. The Platform shall contain design tools, screening of suitable AM systems and selecting the right material for a product. <u>https://eitmanufacturing.eu/additive-manufacturing-teaching-factory/</u>

**LILIAM**: lifelong learning in Additive Manufacturing – currently running. LILIAM aims to develop a European training qualification for different professional profiles, including specialists, engineers and managers, in the field of Additive Manufacturing. The training modules, which will combine traditional and innovative teaching approaches, are designed by an international network of partners from 8 European countries coordinated by the Department of Mechanical Engineering of Politecnico di Milano. <u>https://www.liliam-project.polimi.it/</u>

### 4 SAM Operational guideline on context and training tools

## 4.1 Examples of Learning Contexts and Tools from SAM Partners

In order to give some insight into how learning contexts and tools are integrated into educational training, two examples will be given here.

## 4.1.1 LORTEK

#### 4.1.1.1 Introduction

Since 2018, Lortek and Goierri Eskola offer a Master in AM. Lortek is a private technological centre and a member of the Basque Research & Technology Alliance (BRTA). The centre is specialised in joining technologies for materials. Goierri Eskola is a pluralistic and participatory teaching centre that aims at students that have finished the compulsory education in Spain. The master is aimed at mechanical engineering graduates and technical engineers. It is also aimed at graduates in physics and chemical engineering with a license. Furthermore, technicians with a work experience of three years or above will be admitted after careful examination of knowledge (Recognition of Prior Learning (RPL)). The course takes 1165 hrs, is split into twelve modules and lasts one full semester. Additionally, a short course is offered in which no a thesis is not required to be written. Website: https://www.mondragon.edu/cursos/es/tematicas/ingenieria-mecanica-procesos-fabricacion/master-en-fabricacion-aditiva-industrial.

## 4.1.1.2 Lecturing

Teaching takes place as face-to-face, present teaching and training activities. Each module will be divided into labs and teaching activities to also foster the practical learning abilities. In the different modules, different aspects of AM with a strong focus on practical metal AM will be taught. All the different modules can be seen as competence units which could also be taught individually. The presidential phase takes up 265 hrs.

- M1 Introduction to AM and economical aspects (PDF)
- M2 Different technologies in AM (PDF and demonstration)
- M3 Design considerations, elements, and tools (Software)
- M4 Product development metal AM: types of materials, processing, and optimization (PDF)
- M5 Product development polymer AM: types of materials, processing techniques and optimization (PDF)





- M6 Manufacturing of metal AM products defects and post-processing (PDF and practical)
- M7 Manufacturing of polymer AM products defects and post-processing (PDF and practical)
- M8 Other materials (PDF)
- M9 Industrialization of the AM process chain (PDF)
- M10 Practical activities (Practical Goierri and Lortek)
- M11 Master thesis

Short courses or competence units are also accessible which aim to enhance the knowledge in a certain area of AM. The following short courses are available:

- AM for casting processes 12 hours
- AM of plastics and composites for professionals 12 hours
- AM of metals for professionals 18 hours
- AM design for professionals 30 hours

# 4.1.1.3 Case-Studies

During the semester, students have six months to develop a product for which basic requirements such as the product and description of characteristics will be given (project-based learning). The outcome of this project is the redesign of a product which has been looked at all along the process chain towards industrialization. Students will assess economic aspects as well as production and design aspects and furthermore chose technology and material. The outcome is a report of 70/80 pages in which the reason and steps of the product development have been explained. Every year, a new part is chosen. The case study is set for 400 hrs.



Figure 7: Original drone arms to be redesigned







Figure 8: Drone redesigned by students in AM Master course

The full course includes the writing of a master thesis for which 500 hrs have been projected and will last three months. The master project should ideally be developed by the master student in conjunction with the current company that they are working in (focus lies on an RTO or industrial company). This ensures that the proximity to a real-life work environment has been given. The thesis should be carried out in

In order to develop the parts for the project-based learning approach and the master thesis, students are encouraged to use state-of-the-art but also readily available software in order to be acquainted to the software. Software resources include the following (2020):

- GRANTA EduPack material selection SW from GRANTA
- 3DExperince platform
- Specific software for design (SOLIDWORKs, CATIA)
- Topology optimization (Altair INSPIRE)
- FEM simulation (Dassault Systemes ABAQUS)
- Edition (Markforged EIGER, Materialise Magics)





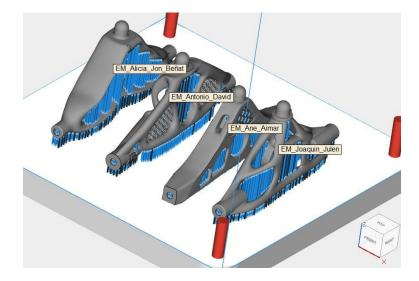


Figure 9: Different skateboard axle designs

## 4.1.1.4 Serious Games

As the course is aimed at higher education students, serious games are not part of the teaching environment. However, students are encouraged to download the AM-Motion app to test their knowledge in AM.

# 4.1.1.5 Teaching Factory

Lortek or Goierri Eskola are not considered teaching factories. However, the network between industrial partners, research (Lortek) and Goierri (University) and the focus on industrial projects can be considered a teaching factory.

# 4.1.1.6 Augmented Reality

Augmented Reality is currently not applied during the AM master course. It is considered to implement welding simulators, however currently all practices in welding are carried out in real time.





# 4.1.2 LZH Laser Akademie GmbH

# 4.1.2.1 Training course: Specialist for Additive Manufacturing Processes - Metal

LZH Laser Akademie GmbH is one of the leading training centres for applied laser technology in Germany.

Together with SLV Hannover, LZH Laser Akademie was the first institution in Germany to offer a new certified advanced training course for "Specialist for additive manufacturing - Metal" since 2016. The course duration is one week and concludes with an exam.

The advanced training to become a *Specialist for Additive Manufacturing Processes - Metal* addresses a proficiency level from engineer and operator. It is aimed at qualified skilled workers, master craftsmen and technicians who are or will be responsible for the operation of systems for selective laser beam melting and is also recommended for engineers, designers and production managers who wish to obtain basic and comprehensive knowledge of the possible applications in production.

The course imparts comprehensive knowledge of the process principles and process parameters and of the individual steps in the production of components along the process chain.

Further information is available on the German website of LZH Laser Akademie: <u>https://www.lzh-laser-akademie.de/de/seminare/lasermaterialbearbeitung/fachkraft-fuer-additive-fertigungsverfahren-metall/</u>

#### **Course structure:**

The courses take 40 contact hours incl. assessment and is carried out in full time within five days.

The course takes place as face-to-face training in *classroom* and *laboratory*. The lessons are explained by experts and are divided into theoretical and practical units.

The methodologies used in <u>classroom</u> is a combination of <u>lecturing</u> supported by presentations and <u>case studies</u> to teach the theoretical basis and deepen what has been learnt. The <u>practical training</u> takes about half of the course duration (~17,6 hours) and takes place as a combination of <u>shop floor demonstration</u> and <u>practical units</u>, which build on and deepen the theory units. This procedure enables the participants to try out the theoretically acquired knowledge directly in practice under guidance.

The combination of lecturing, case-study, practical and theoretical training is ideally suited for the transfer of knowledge in: software handling for part and job preparation, machine preparation, starting and monitoring build job, removing and post-processing parts after build job, qualification assurance/part inspection.

#### Target knowledge and skills:

- Knowledge about general AM processes and materials (all materials)
- Detailed knowledge about metal AM processes
- Detailed knowledge about PBF-LB and DED-LB processes (materials, machine systems, software, postprocessing, doing build jobs with complete process chain by attendees)
- By the operator seminar a profound knowledge about metal AM processes is gathered, the training for
  engineers and advanced operators aims to have a basic knowledge about AM processes and a profound
  knowledge about metal AM processes as well as experience in conducting a PBF-LB processes (what has to be
  done, what are occurring errors and what has to be done to correct them), to our point of view, the methods
  are quite successful to achieve the objective of the seminars)





#### Assessment

The assessment is performed on the 5th training day. With written and oral exams gathered knowledge of all learning contexts is confirmed. With successful participation the certificate "Specialist for additive manufacturing processes - Metal" is obtained.

#### **Evaluation:**

To close the seminar, the evaluation of the training is done with an anonymous questionnaire.

# 4.1.3 Irish Manufacturing Research (IMR)

# 4.1.3.1 Augmented reality

IMR has developed together with other 9 companies an augmented reality tool called XR-adopt. This tool can be used for training staff.



Massive advancements have been made in digital displays, image processing, motion detection, machine vision and object tracking. All these combined technical advancements have resulted in the development of multiple, widely capable and accurate XR setups, at a fraction of the historical cost.

The XR community of digital creators and potential users has also grown at an exponential rate. The result is the creation of multiple software and hardware providers, a much larger market, new investment, and largely simplified software development pipelines.

A company faces multiple challenges adopting XR technology. In a rapidly changing landscape of providers joining and leaving the space, constant hardware and software iterations and unproven endors at corporate or enterprise level, companies do not have the resources to evaluate many of these options nor gain experience to make informed decisions.





Despite the above, XR technology has proven to offer huge value across a wide range of use cases. XR-Adopt is a collaboration of 9 companies, each sharing challenging use cases that XR offers a cost effective solution to. The outcomes are applicable to a significant proportion of Irish industry.

# 4.1.4 IDONIAL

# 4.1.4.1 Serious games

Idonial develops the AM-Motion app which involves a quiz which allow testing the knowledge of users in AM. Figure 10 shows some screenshots of the app showing the information which include and an example of the quiz.



Figure 10: Screenshots of the AM-Motion app developed by Idonial.

# 4.1.5 Educational Software - Granta EduPack

GRANTA EduPack is a unique set of teaching resources and software that support Materials Education across Engineering, Design, Science, Sustainable Development and AM. It provides a comprehensive database of materials and process information including AM, data processing and analysis (Ashby plots), a range of supporting resources: e.g. lectures, projects, and exercises. GRANTA EduPack is divided into three levels so that students access a suitable level of materials information as they progress through their studies i.e. from pre-university up to postgraduate courses. It is used in many different circumstances for teaching materials related to AM: sometimes in well-resourced computer labs, sometimes in self-directed studies using a student's own laptop. It may be fundamentally integrated in the curricula and an essential tool for students in each year; or it can simply be used as a data resource and way of creating great lectures with clear and engaging charts to illustrate concepts.

In the software, there are ideas about how to use the elements database to illustrate trends and relationships between the properties of the periodic table; how simple bubble charts of Young's Modulus v Density can be used to help students understand the different families of materials and what, (e.g., bonding and crystal structure) affects their properties. Students can click through to Science Notes that reinforce the theory and include references to standard texts. Topics such as Phase Diagrams and Crystallography can be covered using interactive tools in the new MS&E Edition of GRANTA EduPack. Heat treatment and other ways to manipulate the properties of materials are also easily illustrated. Students can then go on to select materials for a project based on these properties—developing a perspective on how the fundamental science translates to real engineering applications.





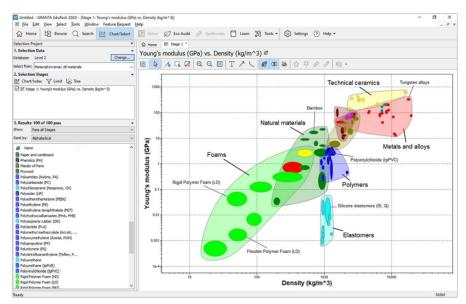


Figure 11: A screenshot of Granta EduPack

Several teaching approaches are applicable when using Granta EduPack software for teaching and learning about materials with a growing number of resources dedicated to AM specific materials and processes:

A design-led approach: In this approach, the student begins with a design challenge. The software allows them to identify the materials families that best meet its requirements. They can then explore why different materials perform differently, 'drilling down' into the EduPack information resources to find out more on the underlying science.

**Classroom teaching**: Ready-made PowerPoint lecture units and associated exercise booklets are made available. Customized materials property charts can be created to illustrate the particular point, and copied into PowerPoint, or saved as a project file and opened within the software so that you can annotate the chart in real time during your lecture. The software is also used as the basis for short, hands-on student exercises during classroom sessions, or as 'homework'. The EduPack teaching resources provides such exercises. Students can investigate materials and create reports or posters to prove their learning.

**Project-based learning**: support for student projects, both as a comprehensive information resource and using its materials selection, Eco Audit, and other modelling tools to solve materials-related problems. These projects could be anything from short exercises within an introductory course (examples are provided in the GRANTA EduPack teaching resources) to extensive final-year design projects or even masters-level research projects (using the indepth data in the EduPack Level 3 database).

**Problem-based learning**: As students use the software to solve design or materials related problems, they can easily 'drill down' into information that explains the engineering and scientific principles behind the properties and materials that they are investigating. This capability is well-suited to problem-based approaches where students are encouraged to broaden their subject knowledge by exploring issues and concepts that arise as they tackle a specific problem.

**Self-teaching**: Enrolment and campus-wide licences of GRANTA EduPack throughout Europe allow every student on the participating course to install the software on their own laptop or PC. This means that GRANTA EduPack can be a powerful aid to distance-learning and other courses that require students to do a substantial portion of their





learning remotely or in their own time. Extensive student resources are provided, including 'Teach Yourself' booklets, glossaries, and case studies.

# 4.2 Meta-analysis of pilot studies and surveys conducted in the SAM project

# 4.2.1 Pilot studies

As mentioned in the introduction, different pilot courses for professionals were re-worked or introduced during the SAM project. This section is looking at the integration of the above-mentioned learning contexts and tools that have been listed in here and help understand which one has been more successfully used than others. As the COVID 19 crisis was hitting right at the beginning of the pilot phase, the majority of the pilot courses was delivered as on-line courses. The members stated that these courses would have, under "normal" circumstances, been delivered as a theoretical and the practical part. During the 1<sup>st</sup> and 2<sup>nd</sup> stage of pilots, 29 pilot courses were conducted, corresponding to 17 in the first and 12 in the second stages, respectively. For the first stage the 12 CUs that complete the Process Engineer Professional Profile were implemented by SAM's partners. There was an even distribution between the implementation of the different CUs through partners. Additionally, 3 materials CUs were taught and 2 CUs corresponding to the metal AM designer professional profile. The following partners organised and implemented these 17 piloting activities in the first stage: LORTEK, ANSYS GRANTA, AITIIP, FA, IMR, LMD, EC Nantes, MTC, POLIMI, ISQ, UBRUN, EPMA, IDONIAL. A total number of 732 students participated in this initial piloting stage.

From this piloting implementation activities, detailed information was recorded in terms of training context and tools that were used. It is worth mentioning that many of these piloting activities were carried out int the first semester of 2020 year, where there was a general lockdown in the European countries.

The analysis in terms of employed learning tools and contexts was repeated for the second round of pilot studies. In this case, 10 piloting activities were completed by different partners including UBRUN, ISQ, MTC, LAK, LMS, FA, AITIIP, IDONIAL, ECNANTES, POLIMI, LORTEK and IMR. In total, 261 students were engaged in this second stage. In this case, the new CUs created for Designer for Polymers Professional Profile were selected as well as two new competence units regarding certification and standardization and business.

Competence Unit	Organalzer
CU 00: Additive manufacturing Process Overview	Lortek (support Granta)
CU 01: DED-Arc Process	AITHP
CU 08: DED-L8 Process	FA
CU 15: PBF-LB Process	IMR
CU 25: Post Processing	LMS
CU 34: Process selection	EC Nantes
CU 35: Metal AM integration	AITIIP
CU 36: Coordination activities	MTC
CU 43: Production of PBF-LB parts	POLIMI
CU 44: Conformity of PBF-LB parts	POLIMI
CU 45: Conformity of facilities featuring PBF-LB	ISQ
CU 26: Introduction to materials (optional)	UBRUN/Granta
CU 27: AM with steels feedstock (excluding Stainless Stee	R EPMA
CU 30: AM with Nickel feedstock	EPMA
CU 31: AM with Titanium feedstock	Lortek
CU61 (should be done if possible): Simulation Analysis	Idoniql
CU62: Simulation Execution	Granta

Competence Unit	Organalzer	Mode of training	
CU 65 - Overview on polymer materials and properties	UBRUN (support Grants	a)	
CU 65 - Overview on polymer materials and properties	ISQ	-	
CU 66 - Designing Polymers AM Parts	MTC (support: AITIIP)		
CU 67 - Post Processing for Polymers	LAK		
CU 68 - Design for Material Extrusion	LMS	-	
CU 68 - Design for Material Extrusion	FA	- Contractor	
CU 69 - Design for PBF Polymer	LMS (support: AITIP & I	DONIAL)	
CU 64 - Business for Additive Manufacturing	EC Nantes (support: POLIMI)		
CU 63 - Certification, Qualification and Standardisation in	LORTEK		
CU 63 - Certification, Qualification and Standardisation in	IMR (support: MTC)		





			Participants		Trai	ning tool kits	
Competence Unit	Organaizer	Mode of training	(including number of attendances, age range, profession, etc)	Training context Description of the context used in training (e.g. classroom, Lab, etc)	Training tools Description of the training tools (e.g. lecturing, project, case study, etc)	Practical exercises (if it is used)	Restrictions & Difficulties Description of any limitation preventing to use specific training to
CU 00: Additive manufacturing Process Overview	Lortek (support Granta)	presential	16 Participants, 20 -35 age range, 3 Women, 13		The pilot was carried out by several experts in their acrea of expertise. The presentations were given in form of lecturing.	Practical exercises were only performed in terms of showing parts manufactured in the different (if applicable) technologies.	technologies, it is very difficult to provide practical tools as most companies have maybe only a few in-house.
CU 01: DED-Arc Process	contex (aupport ciranta)	presential	To Participanta, 20-33 age range, 3 women, 13	classicity contracting over a rew days.	including.	(in appreciable) section of great	in notae.
	AITIIP	presential	18 Participants, 26 -40 age range, 5 Women, 13	Classroom teaching over 5 days.	Presentations, peer instruction, KRAKEN example (AITIIP development) and real cases discussion (LBP) were used	Videos and practical explanations were used to increase the involvement of the students in the training	This CU is very long and was complicat to students to maintain focused all th training
CU 08: DED-LB Process	FA	Online	11 Participants, five: < 26 age range, three: 26 -35 age range, 2 Women, 6 Men, at Portugal all	3 days online course	Lecturing	No	the duration of the course per day and some changes that were performed du to COVID-19.
CU 15: PBF-LB Process	IMR	Online	60 Participants 95% of participants were male. 53% were between the ages of 26 and 35. 50% of all attendees were working in the Health Industry. 95% of attendees had a Bachelor's or Master's degree.	4 days online course	Lecturing	No	Due to COVID 19 The course was too theory heavy and this is not relevant industry where expertse in practice vital. Contact was also limited because of current restrictions preventing face-to-face. Online content should be reviewed multiple times to reinforce theory.
CU 25: Post Processing	LMS	on line	21 participants, 26-35 age range, students and professionals, 1 at Belgium, 4 at Greece, 3 at Portugal, 3 at India, 1 at Turkey, and 1 at Nigeria.	On line course separated in 2 days	Lecturing	No	No practical exersise was done due to on line mode of the course
CU 34: Process selection	EC Nantes	on line	13 Master students in industrial engineering gender: 92% male & 8% female age range: all <3% years old Origin: France, Italy, China, Iran, India	On line classroom	Lecturing - Providing some case studies - Hands on experience	Perform cost estimation to compare a traditional manufacturing reun (injection molitiq) with layer manufacturing processes (Derentihorgany) & Jusceid deposition modeling FOM and Layer sintering (L3) in terms of the unit cost to prast made in various quantifies. Main machines specifications, taking information to subserve and the developing Assumption (e.g., Add machines specifications, taking information model equations, and developing factor the cost estimation for different Add process including Si, Podd and L3.	Restriction on the use of team working and group discussion activities prevented practicing decision-making addis, mostly for case study analysis, impossibility to use some practical training tools required to demonstrate the AM technologies and processes
CU 35: Metal AM integration	AITIIP	presential	18 Participants, 26 -40 age range, 5 Women, 13	Classroom teaching over 3 days.	Presentations, peer instruction and real cases discussion (LBP) were used	Videos and practical explanations were used to increase the involvement of the students in the training	The students suggested to use more practical cases and to do shorter sessions.
CU 36: Coordination activities			35 participants, 87% male, 13% female. 20%<25 yrs old, 43% 26-35, 33% 36-55, 3%>55	10 lecture sessions undertaken in one	Powerpoint presentations supported by		requested ; less material to be used or more time as the course was too intensive. More case studies and practical /discussive elements preferre Clarification to the assessment questio

Figure 12: Data collected from pilot studies completed in the first stage. At the top, the list of CUs piloted by different partners

In general theoretical teaching consisted of both a general review of the applied processes and detailed information on the AM process, advantages and disadvantages.

On the practical element of the pilots, attendees were required to create a product using AM techniques. In pilots CU 68 **Design for Material Extrusion** and CU 69 – **Design for PBF Polymers** attendees were asked to create a mobile phone stand using AM processes.

During the training and to increase learner interaction and engagement, live polls were run using Slido, Kahoot! And other platforms for improving student engagement online, giving participants opportunities to learn more and increase communication with the trainers and improve decision making on the design and finish of the products being created. Polls can be used both in face to face or online learning forums.

# 4.2.2 Systematic analysis

A systematic analysis based on the methodology developed in WP3 to support the implementation of AM training courses has been carried out in order to monitor the quality of the piloting activities and to draw conclusions and detect potential improvement areas. All the partners leading the implementation of each piloting activities were asked to fill next template in order to complete this systematic analysis. The analysis was performed based on the four categories of skills addressed in SAM project, namely: technological, green, digital and entrepreneurial.

<u>"Technological Skills"</u> are defined as "Ability to apply knowledge and use know-how to compete tasks and solve problems" [within specific activities]" (Adapted from CEDEFOP 2008)

https://www.cedefop.europa.eu/en/projects/validation-non-formal-and-informal-learning/europeaninventory/european-inventory-glossary#S





Examples of Additive Manufacturing related skills: *AM processes; Numerical modelling; Simulation; CAPP (Computer Aided Process Planning) for AM; Topology optimization; Design for AM; Structural integrity; Materials analysis and characterization; Pre-processing & material handling; Post-processing, etc.* 

\*Source: AM experts were consulted to identify the list of technological skills in AM. The list is not closed and required further exploitation in order to detect sector and /or profile specific ones.

<u>"Digital Skills</u>" are defined as "range of abilities to use digital devices, communication applications, and networks to access and manage information. They enable people to create and share digital content, communicate and collaborate, and solve problems for effective and creative self-fulfillment in life, learning, work, and social activities at large" (UNESCO, 2022) <u>https://www.unesco.org/en/articles/digital-skills-critical-jobs-and-social-inclusion</u>

Examples of Additive Manufacturing related skills: *Digital data analytics (Artificial intelligence, Machine learning); Digital data management (big data, statistics,...); Ability to think in 3D; Cybersecurity; Coding / programming.* 

\*Source: AM experts were consulted to identify the list of digital skills in AM . Later on the DiGComp was used for further exploitation in alignment with AM specific sector ones.

"<u>Green skills</u>" are defined as "knowledge, abilities, values and attitudes needed to live in, develop and support a sustainable and resource-efficient society (CEDEFOP, 2015) <u>https://www.unido.org/stories/what-are-green-skills</u>,

Examples of Additive Manufacturing related skills: resource efficiency, green awareness, Life Cycle Assessment (LCA), eco-design, circular economy, green resources and green products.

\*Source: The categorization into AM Green skills was based on the CEDEFOP Publication "Green skills and innovation for inclusive growth" [<u>https://www.cedefop.europa.eu/en/publications/3069</u>,"

<u>"Entrepreneurship or Entrepreneurial skills"</u> are defines as **"** transversal key competence applicable by individuals and groups, including existing organizations, across all spheres of life" **or** "when you act upon opportunities and ideas and transform them into value for others." The value that is created can be financial, cultural, or social." (ENTRECOMP, 2016)

#### https://joint-research-centre.ec.europa.eu/entrecomp-entrepreneurship-competence-framework\_en

Examples of Additive Manufacturing related skills: communication; team work, costumer handling, problem solving, learning, and planning and organisation; Spotting opportunities; Creativity; Valuing ideas; Self-awareness and self-efficacy; etc.

\*Source: the EntreCOMP framework was used as reference in combination with transversal skills reference in Skills Intelligence tool.

In order to complete the systematic analysis, partners were asked to identify those technological, entrepreneurial, digital and green skills that were embraced in their piloting activities during the 1<sup>st</sup> and stage of pilots including complete CU and subjects, and connecting them with the training tools and evaluation methods that they used. Therefore, the meta-analysis was basically performed from the point of view of the skills. The first step was to complete the following table.





Group of Skills /Skills Categories	Units	Subjects	Training context	Training tool	Evaluation methods/tools	Restrictions
	manufacturing	Introduction to materials (optional)	sessions via	Online presentations, Demos, Mentimeter- type surveys, Granta EduPack case studies	Online Quiz (multiple choice)	No practical or laboratory sessions as the course was delivered remotely
Technological	Simulation	Simulation of Metal AM	4 training sessions online via Teams; On demand course through Ansys Learning HUB. Ansys software was provided.	Case studies, Quiz, Videos, Chat/Forum	Online Quiz (multiple choice)	Access to sowftare for training tasks requires license. Additive specific knowledge requires prior knowledge of FEA/Ansys tools simulations which some participants did not have.
Entrepreneurship	-	-	-	-	-	-
Digital skills	Simulation	Simulation of Metal AM builds	skills	Ansys AM suite	Online assessment	Access to sowftare for training tasks requires license that was provided.
	-	-	-	-	-	-
Green skills	-	-	-	-	-	-





Table 6 Systematic analysis of pilot studies carried out by Lortek (support Granta in CU00 and CQSAM in CU63).

	CU 00 (Lortek): Additive manufacturing Process Overview	Technology overview Lab visit, equipment, components and parts Process standards	Classroom teaching over a few	in their aerea of expertise.	Written exam (virtual)	As this CU provides an overview of all technologies, it is very difficult to provide practical tools as most companies have maybe only a few in-house.
Technological	CU 31 (Lortek): AM with Titanium feedstock	Metal AM overview AM Design and material Post processing and industrial sector requirements	over a few days	Videos, Lab tour, Macrographic studies, Analysis of papers, Case studies	Multiple choice questions Multiple choice questions Practical exam, mini projects	As the company is working with WAAM and has it in-house, there were no limitations or restrictions.
	CU 63 (Lortek): Certification,	Certification and qualification in AM Standardization in AM		Lecturing - with		The course was offered as a webinar. This was opposed to our usual students. Hence, it was very difficult to control the type of people that were taking part in the
	Qualification and Standardisation in Additive Manufacturing	Applicability of these in the AM enabled process chain	course 2 x	interaction via slido to engage the public	Oral, Reading, Written (Questionnaire)	course. Furthermore, in order to take a diverse approach to teaching, different guest speaker were selected - as the speakers came from different companies - the approach to teaching certification was different.
Entrepreneurship	CU 31 (Lortek): AM with Titanium feedstock	Economics and productivity	Classroom teaching over a few days	Case study, hands on practice	Multiple choice questions Practical exam, mini projects	As the company is working with WAAM and has it in-house, there were no limitations or
Digital skills	-	-	-	-	-	restrictions. -
	-	-	-	-	-	-
Green skills	-	-	-	-	-	-





Table 7 Systematic analysis of pilot studies carried out by AITIIP.
---

Group of Skills /Skills Categories	Units	Subjects	Training context	Training tool	Evaluation methods/tools	Restrictions
Technological	CU 01	Hardware and operation	Classroom teaching over 5 days.	Presentations, peer instruction, KRAKEN example (AITIIP	Written exam (questionnaire)	Videos and practical explanations were used to increase the involvement of the students in the training
	(AITIIP): DED- Arc Process	Feedstock and consumables		development) and real cases discussion (LBP) were used		
	· ,	Production Management	Classroom teaching over 3 days.	Presentations, peer instruction and real cases discussion (LBP) were used	Written exam (questionnaire)	The students suggested to use more practical cases and to do shorter sessions.
Fataaaaaaaaaabia		DED–Arc Manufacturing strategy	Classroom teaching over 5 days.	Presentation, videos, Practical explanations	Written exam (questionnaire)	This CU is very long and was complicated to students to maintain focused all the training
Entrepreneurship	CU 35 (AITIIP):	AM Commercial Intergration	Classroom teaching	peer instruction and real cases	Written exam (questionnaire)	The students suggested to use more practical cases and to do shorter sessions.
	Metal AM integration	Case Studies	over 3		Oral exam	
Digital skills		Software, programming with CURA, CAM	Classroom teaching over 5 days.	Presentation, videos, Practical explanations	Written exam (questionnaire)	This CU is very long and was complicated to students to maintain focused all the training
	-	-	-	-	-	-
Green skills	-	-	-	-	-	-
	-	-	-	-	-	-





#### Table 8 Systematic analysis of pilot studies carried out by LMS (support: AITIIP & IDONIAL in CU69).

Group of Skills /Skills Categories	Units	Subjects	Training context	Training tool	Evaluation methods/tools	Restrictions
	CU 25 (LMS): Post Processing	subtractive	Online course separated in 2 days	Lecturing online		No practical exersise was done due to on line mode of the course
Technological	CU 68 (LMS):	Basics of AM and MEX Materials for MEX	Online course separated in 2 days	Lecturing, polls, online case study	Online exam	Of course the hands on case study is prefered but due to on line mode it was not possible.
	Material Extrusion	Design considerations				Augmentation of the number of participants.
	CU 69 (LMS): Design for	Basics of AM and PBF Materials for PBF Design considerations	Online course separated in 2 days	Lecturing online	Online exam	Of course the hands on case study is prefered but due to on line mode it was not possible. Augmentation of the number of participants.
Entrepreneurship	-	-	-	-	-	-
	-	-	-	-	-	-
Digital skills	-	-	-	-	-	-
Green skills	-	-	-	-	-	-





## Table 9 Systematic analysis of pilot studies carried out by POLIMI.

CU 43 (POLIMI): Production of PBF-LB partsDesign for AMRemote, Online classrom + labsLecturing, lab involving project work and hands- on learning, joint virtual class with other two universities (TUM and MIT)Online examRestriction in visits due to C situation	
Quality CU 44 (POLIMI):     Quality assurance Virtual class with     Lecturing, joint	lab
of PBF-LB standards universities (TUM situation	visits due to COVID situation
parts Materials and testing and MIT)	
Entrepreneurship	
Digital skillsCU 43 (POLIMI): Production of PBF-LB partsSoftware for AM, Topology optimization, CAD-STL-g- codeRemote, Online classrom + labsLecturing, lab involving project work and hands- on learning, joint virtual class with other two universities (TUM 	
Green skills	





## Table 10 Systematic analysis of pilot studies carried out by EPMA.

Group of Skills /Skills Categories	Units	Subjects	Training context	Training tool	Evaluation methods/tools	Restrictions
Technological	lexcluding	Materials	Microsoft	Lecture slides, EPMA publications	Online exam	No practical sessions
	Nickel	Materials science of nickel-based alloys			Online exam	No practical sessions
Entrepreneurship	-	-	-	-	-	-
Digital skills	-	-	-	-	-	-
Green skills	-	-	-	-	-	-

Table 11 Systematic analysis of pilot studies carried out by MTC.

Group of Skills /Skills Categories	Units	Subjects	Training context	Training tool	Evaluation methods/tools	Restrictions
Technological	ICU36 (MTC):	management and operational	in one day (course was run twice for different	Powerpoint presentations supported by videos, discussion and mentimeter sessions	Online exam (multiple choice)	No issues with delivery but students requested ; less material to be used or more time as the course was too intensive. More case studies and practical /discussive elements preferred. Clarification to the assessment questions was required and this is contained in a separate report.
	-	-	-	-	-	-
Entrepreneurship	-	-	-	-	-	-
Entrepreneursnip	-	-	-	-	-	-
	-	-	-	-	-	-
Digital skills	-	-	-	-	-	-
Crean shills	-	-	-	-	-	-
Green skills	-	-	-	-	-	-





## Table 12 Systematic analysis of pilot studies carried out by Idonial.

Group of Skills /Skills Categories	Units	Subjects	Training context	Training tool	Evaluation methods/tools	Restrictions			
Technological	(Idoinal): Simulation	Finite Element simulation and analysis	4 training sessions that took place remotely via Microsoft Teams	Lecturing Case studies	Online exam	The course took place entirely in a remote way, due to COVID 19 restrictions. This was an added difficulty when trying to propose scenarios for the participants to solve (practical exercises), as well as the CU's own complexity in terms of the relation between contents and available time.			
	-	-	-	-	-	-			
Entrepreneurship	-	-	-	-	-	-			
Digital skills	(Idoinal):	- Topology optimization, Ansys software	4 training sessions that took place remotely via Microsoft Teams		- Online exam	The course took place entirely in a remote way, due to COVID 19 restrictions. This was an added difficulty when trying to propose scenarios for the participants to solve (practical exercises), as well as the CU's own complexity in terms of the relation between contents and available time.			
	-	-	-	-	-	-			
Green skills	-	-	-	-	-	-			
Creen skins	-	-	-	-	-	-			





Group of Skills /Skills Categories	Units	Subjects	Training context	Training tool	Evaluation methods/tools	Restrictions		
		AM Job analysis (Overview of AM Process)		Lecturing - Video		Impossibility to use of some physical laboratory based		
Technological	Process selection	AM Job analysis (Design, Material, Technical specification)	Online classroom	Lecturing – Video – Case study	Written exam (MCQ)	trainin tools (e.g. Teaching factory) that supports learning by doing – less possibility for team working and		
		AM Job analysis (Post processing, Industrial sector requirements)		Lecturing - Video		group discussion – difficulties to understand the levels of the students' engagment		
		Business strategies and models		Lecturing – case study		Less possibility to bring		
		Policy and governance	Online classroom	Lecturing		into practice the real/fiction business		
		Quality Management, Planning, and Control		0	Written exam (MCQ)	case in the contexts of team work and group discussion – impossibility to		
Entrepreneurship		AM workflow management		Lecturing		demenostrate on-site examples of AM		
		Budgetting and Costs		Lecturing – Practical exercise		process		
	CU 34 (ECNantes): Process selection		Online classroom	0	Written exam (MCQ) – Practical exam			
	-	-	-	-	-	-		
Digital skills	-	-	-	-	-	-		
Green skills	CU 64 (ECNantes): Business for Additive Manufacturing	HSE & Sustainabilty	Online classroom	Lecturing - Video	Written exam (MCQ)			
	-	-	-	-	-			

#### Table 13 Systematic analysis of pilot studies carried out by ECNantes.

From this template, a meta-analysis was carried out that gave good insights into the number of skills covered in each competence unit and subject, the number of training tools that were used for their development and the most used training tools by skill category.

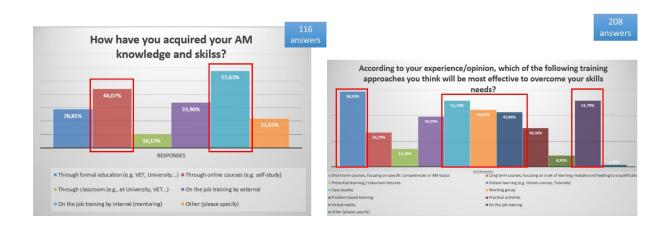




# 4.2.3 Surveys

The results of the meta-analysis carried out with the data recorded from each individual piloting activity were matched against the results of the second Industry Survey that was carried out in January and February 2022. During this survey the current AM workforce and employers were targeted. Although the main goal of the survey was to ask about relevant skills gaps, the alignment between industry and AM supply and the profiles that will be mostly required by the industry in the short and medium-term, SAM partners decided to include also some additional questions about the future implementation of AM in the industry. These questions were about the preferences for training approached to overcome skills needs.

It is worth noting that many of the current professionals acquired their knowledge and skills by on-courses, selfstudying and on the job training or mentoring. Therefore, it is quite evident that there is still a lack of formal education framework that should ensure the standards and quality of the teaching programmes. Moreover, it is quite important to note that workers aim at attending short course, focusing on specific competences or AM topics, to work with case studies, working groups, problem base learning methods and on the job training. In fact long term courses based on presential learning and classroom lectures are not the most attractive learning contexts and tools according to the workforce. The conclusion of this analysis is that training courses should make a great effort to concentrate theoretical and classroom lectures and implement other more active learning tools out of the teaching room.



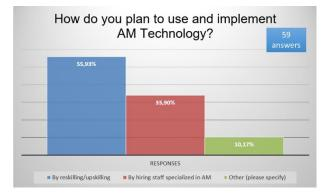


Figure 13: Results of the second survey to the industry showing main preferences for training.





# 4.2.4 Conclusions of meta-analysis

The main outcomes of the conducted meta-analysis are outlined in the following graphs. Moreover, the main conclusions were:

- Technological skills were mainly targeted in each CU and in related subjects. Entrepreneurial skills were also addressed in many piloting activities, including 5 CUs and 10 subjects. Digital and especially green skills were almost not covered during the training activities.
- 2) Almost two thirds of the piloting activities were on-line. This was mainly due to the restrictions provoked by the Covid-19 outbreak.
- 3) Lecturing, case studies, videos and practical activities were the most used training tools to develop technological skills. For entrepreneurial and digital skills, lecturing and practical activities were also preferred training tools. At this point, it should be highlighted again that the implementation of some tools like projects, practical activities or working groups was impaired by the pandemic situation.
- 4) In order to test the impact of the Covid19 pandemic on the selected training tools an analysis based on years was carried out. In this way, piloting activities completed in 2020 were analysed independently from those carried out in 2021 year. The conclusion is that during the piloting activities of 2021 year, less lectures were employed, whereas the rest of training tools such as practical activities, working groups or case studies were promoted. This allowed a more practical and immersive teaching approach that was positively considered by the students.

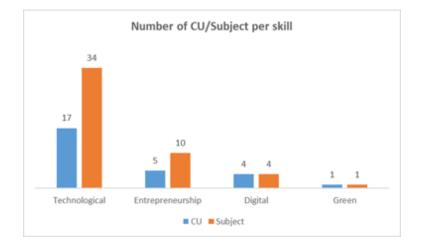
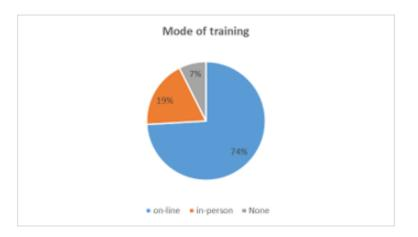
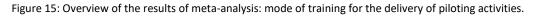


Figure 14: Overview of the results of meta-analysis: number of skills in each category covered in the CUs/subjects.









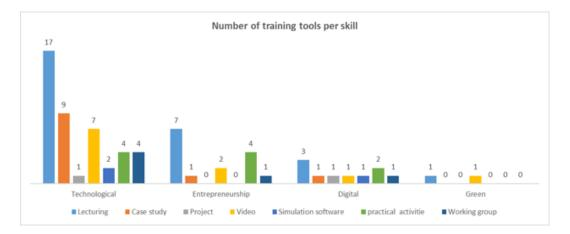
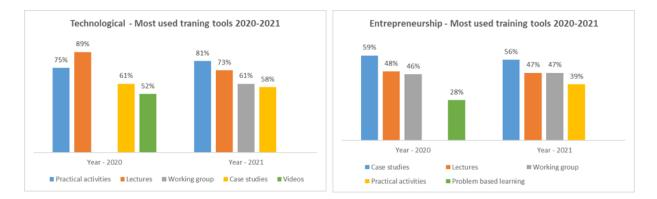


Figure 16: Overview of the results of meta-analysis: number of training tools employed to develop different type of skills.







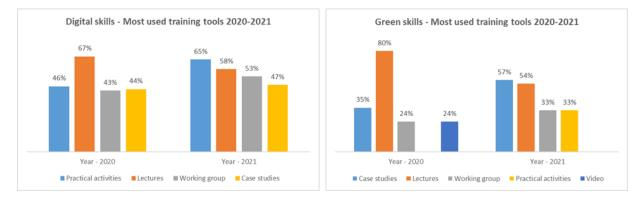


Figure 17: Most used training tools for the developing of different skill categories (technological, entrepreneurship, digital, green) in 2020 and 2021 years.

After completion of piloting activities, a summary of the most needed skills and most used training tools and evaluation methods was completed.

	Technological skills									
Most needed skills 2021	Most needed skills 2020	-	Most used training tools 2020	Most used evaluation methods 2021	Most used evaluation methods 2020					
AM Processes (91%) AM applications (79%) Design (CAD Modelling) (77%)	AM Processes (91%) AM application (85%) Design CAD Modelling (67%)	· · ·	Lectures (89%) Practical Lab activities (75%) Case studies (61%)	Practical lab activities (61%) Written exams (55%) Working groups (42%)	Wrriten exam (59%) Practical Lab exam (47%) Working group (46%)					
		Entreprene	urship skills							
Most needed skills 2021	ost needed skills Most needed skills 21 2020		Most used training tools 2020	Most used evaluation methods 2021	Most used evaluation methods 2020					
Working with others (62%) Creativity (59%) Learning through experience (59%)	Creativity (46%) Working with others (42%) Learning through experience (38%)	Case studies (56%) Working groups (47%) Lectures (47%)	Case studies (59%) Lectures (48%) Working groups (46%)	Working groups (42%) Written exams (39%) Problem-based learning (35%)	Working groups (57%) Written exams (32%) Report (30%)					
	•	Digita	l skills							
Most needed skills Most needed skills 2021 2020		-	Most used training tools 2020	Most used evaluation methods 2021	Most used evaluation methods 2020					
Ability to think in 3D (83%) Coding / programming (24%) Digital data analysis (23%)	Ability to think in 3D (69%) Coding / programming (17%) Digital data analysis (16%)	Practical lab activities (65%) Lectures (58%) Working groups (53%)	Lectures (67%) Tutorials (50%) Practical lab activities (46%)	Practical lab activities (56%) Problem based learning (42%) Written exams (41%)	Practical lab activities (40%) Working groups (40%) Written exams (38%)					





Green skills											
		-		evaluation	Most used evaluation methods 2020						
Circular economy	Circular economy (35%) Life cycle analysis	Lectures (54%)	Case studies (35%) Working groups (24%)	(39%) Practical lab activities (35%)	Working groups (38%) Written exams (33%) Report (31%)						

Figure 18: Overview of the results of meta-analysis: summary table.

# 5 Approved set of recommendations for AM training context and tools

An expert group online session was organized by SAM project on 21<sup>st</sup> April 2022. Different professional and industrial companies that are supporting SAM project attended the working session, which aimed to discuss the methodology for designing and revising professional profiles and developing skills that will allow implementing the Professional Profile(s) / Qualification(s) or Competence Units / Module(s) during the piloting phase and afterwards.

Accordingly, the steps followed to complete the operational guideline applicable to context and training tools were explained in this telco. Moreover, the methodology employed to record relevant data from the piloting training activities was introduced and the conclusions of the meta-analysis conducted with first and second round piloting activities were shared. At the end of the session, the attendee discussed about their recommendation on context and training tools.

Herein a list of the proposed recommendation is included:

- Training context: on-line learning and classroom/lecturing approaches that have been applied due to COVID-19 restrictions lack from practical learning and they should be combined with hands-on learning, including trials in lab and in company training. Blended learning seems to be the best approach, so this context should be promoted. Access to AM machines is critical for a complete training.
- 2) Training tools: Besides lecturing, **case studies** are a powerful training tool for AM professionals and it is highly appreciate by employees. This tool has been extensively implemented in piloting activities and should be considered **for the implementation and definition of new CUs for PPs.**
- 3) Training tools: Some training tools such as serious games, augmented reality, project based learning or virtual workshops have not been implemented and they should be included and tested in future training activities to assess their benefits.
- 4) To include in the learning outcomes of the CU, a description of the skills (technological-entrepreneurialdigital-green) that should be targeted in each training activity (previous assessment and guideline for trainers). Currently only technical skills are identified in term of learning outcomes.
- 5) The definition of training programmes should be aligned with the **preferences of employees and industry**: upskilling and reskilling of professional, short term courses focusing on specific competences and practical work (case studies, working groups, PBL, in company training).





Later on, these recommendations were analysed by a special session during the SAM Technical Meeting nº8, which took place in Gijon, Spain from the 23<sup>rd</sup> to 25<sup>th</sup> of May 2022. Partners agreed on adopting the five recommendations proposed by the expert group and come up with three new ones.

The final list of approved recommendations is shown below:

- 1) Training context: on-line learning and classroom/lecturing approaches that have been applied due to COVID-19 restrictions lack from practical learning and they should be combined with hands-on learning, including trials in lab and in company training. Blended learning seems to be the best approach, so this context should be promoted. Active learning activities should be combined with traditional lectures. In some CUs, access to AM machines is critical for a complete training.
- 2) Training tools: Besides lecturing, **case studies** are a powerful training tool for AM professionals that is highly appreciate by employees. This tool has been extensively implemented in piloting activities and should be considered **for the implementation and definition of new CUs for PPs.**
- 3) Training tools: Some training tools. such as serious games, augmented reality, project based learning or virtual workshops, have not been implemented and they should be included and tested in future training activities to assess their benefits. Some partners had their own games and VR applications that could be implemented by training centres.
- 4) To include in the CU description a section about "recommendations to develop non technological skills" with the aim of creating awareness about the remaining skills categories addressed by SAM project, namely: digital, entrepreneurial and green skills.
- 5) Definition of training programmes should be aligned with the preferences of employees and industry (keep training courses as short as possible): upskilling and reskilling of professional, short-term courses focusing on specific competences and practical works (case studies, working groups, PBL, in company training). Feedback from industrial companies (most important customer) is essential.
- 6) Definition or revision of contact hours **including number of hours for practical activities** must be included in CU definition.
- 7) In order to improve the systematic analysis of CU implementation process, <u>a new data collection table</u> is proposed. This should be used together with new glossary and improved description of CUs, including targeted technological-entrepreneurial-digital-green skills in learning outcomes description.
- 8) Alignment of IAMQS with DigiComp and EntreComp is quite subjective and this requires an initial adaptation of these two competences frameworks to AM. Clear examples on how to transfer digital, entrepreneurial and green skills to training must be included in the guidelines (example: project based learning with regular monitoring and covering different development areas – business model, LCA,...)

D3.3 Operational guide line on context and training tools																
		Learning context					Learning tools									
Competence Unit	Subjects	On-line learning / distance learning	Classroom / presential learning	Laboratory	Internship / in company training		Teaching factory	Serious games	Augmented reality	Project based learning	Case study	Lecturing	Virtual workshops	Practical activities	Group work	Educational videos and animations
	Technology overview															
	Lab visit, equipment, components															
manufacturing Process Overview	and parts															
	Process standards															
	Metal AM overview															
feedstock	AM Design and material															
	Post processing and industrial															
	sector requirements															1

Figure 19 New data collection table for CU implementation monitoring.





# 6 Conclusions

The document provides an overview and definition (glossary) of the various learning contexts and learning tools available for AM training and education. In terms of learning contexts, a range of contexts from traditional classroom teaching to lab teaching can be found. Due to the CoVid 19 issue, it is expected that online learning will gain significant momentum over the coming years. Learning tools have expanded the technological abilities as mentioned above and the examples now include serious games and TF paradigms.

Overall, it can be highlighted that AM learning is limited at EQF second and third levels but lots of training contexts and tools are already available for the teaching, learning and practicing of different 3D printing topics at Master/PhD level and for professional development/up-skilling.

A need is seen to translate the specific, advanced postgraduate courses to undergraduate level. In addition, the inclusion of AM topics in secondary education (such as in outreach programmes developed by IMR – Irish Manufacturing Research) would be highly beneficial in order to start addressing AM skills development at early stage and to increase the attractiveness of engineering careers amongst young people.

As 3D printing is a fairly new technology, the digitalization process has also already been included for a lot of teaching methods such as augmented reality or serious games. One can choose from a broad field of teaching methods.

However, as outlined by this paper, the current EU-wide educational market offering places AM as an optional or minor subject of Engineering courses rather than at the centre of a specific training offering. How teaching is carried strongly depends on the different focus, the schools, expected audience, topic or institution. There is no homogeneous way of teaching or learning that is currently applied by the teaching institutions. In general, the mapping of the different contexts and learning tools showed that a mixture of two different training methods (theoretical and practical) will have the greatest learning effect for the audience. It would be interesting to develop a guideline for what learning context should be adopted with an according training tool in relation with the targeted audience.

In terms of learning contexts, it has been shown that varied teaching methods as well as different topics are covered in AM. One finding is clear, there is a lack of sustainability and green skills development activities across the full process chain from material to part, ecological aspects, raw material consumption etc. is found.

Digitalisation of training is an aspect that has been covered quite well. This is probably due to the conjunction of 3D printing and industry 4.0, as both topics work very well together and industry 4.0 can be exemplified using 3D printing. Indeed, the inherent digital nature of the early part of the AM process lends itself very well to this approach – challenges arise with the "practical" side.

In terms of training tools, a variety of tools, including digital ones are available. Of course, there is always room for improvement. In terms of recommending the right method for the right audience, it depends heavily for which audience which process, or context will be taught. In general, in AM there is a great potential to combine theoretical and practical teaching resources, as small teaching machines are already readily available on the market. For example, online learning (which is already significantly growing post COVID-19) is an effective way to reach a wide audience with a lot of different topics. However, this is a theory-based learning tool and in order to fully exploit the potential of AM learning, online learning would need to go along with project based practical learning for a week or two in a teaching factory or laboratory. Exploring a manufacturing process via augmented reality lets a student access all in a less theoretical way but, the hands-on experience is lost and it would be recommended to let the learners experience 3D printing by really touching a machine.





Training challenges during COVID19 and the need for hands-on training forced organisations to adapt, rethink and overcome training methods and practices. To solve this, trainers have started experimenting with virtual learning and integrating new technologies such as augmented and virtual reality as training tools.

Learning Management Systems (LMS), micro-learning and credentials, online interactive activities like Live Polls and IoT along with the augmentation of the Virtual Reality are some of the newly introduced training methods and tools used during the pandemic period and show representatives examples of the new methods and tools. This is also seen in the delivery of the pilot training courses within the SAM project. Conclusions, recommendations and improvements areas to foster the development of required technical, entrepreneurial, digital and green skills for the future AM professionals skills are included after initial analysis of the piloting implementation activities carried out by SAM partners and based on the contrast with the industry and experts group.





# 7 References

1. **Smartechanalysis.** *Additive Manufacturing Market Outlook and Summary of Opportunities.* s.l. : https://www.smartechanalysis.com/reports/2019-additive-manufacturing-market-outlook/, 2019.

2. **Delloitte.** *3D* opportunity for the talent gap additive manufacturing and the workforce of the future. s.l. : https://www2.deloitte.com/us/en/insights/focus/3d-opportunity/3d-printing-talent-gap-workforce-development.html, 2016.

3. **SME.** *Experts in Demand: Growth in Metal AM Creates Need for Professionals.* s.l. : https://www.smeef.org/globalassets/sme.org/media/white-papers-and-reports/2018-metal-am-report.pdf, 2018.

4. **Politecnico di Milano.** *https://www11.ceda.polimi.it/schedaincarico/schedaincarico/controller/scheda\_pubblica/SchedaPublic.do?&evn\_default=evento&c\_classe=712407&polij\_device\_category=DESKTOP&\_pj0=0&\_pj1=970af81f61136d26e36e7b9cab36ec13. Milan : s.n.* 

5. **Politecnico di Milano** https://www11.ceda.polimi.it/schedaincarico/schedaincarico/controller/scheda\_pubblica/SchedaPublic.do?&evn\_ default=evento&c\_classe=712938&polij\_device\_category=DESKTOP&\_pj0=0&\_pj1=c3669a9cf7c244db392372c1 1e3c7b06. Milan : s.n.

6. *A view on Future Challenges & Goals.* Chryssolouris, George & Mavrikios, Dimitris & Papakostas, Nikolaos & Mourtzis, Dimitris. 2006, Education in Manufacturing Technology & Science.

7. *The Teaching Factory: A Manufacturing Education Paradigm.* Chryssolouris, G., Mavrikios, D., & Rentzos, L. doi:10.1016/j.procir.2016.11.009, 2016, Procedia CIRP, Vol. 57, pp. 44-48.

8. Serious Games – An Overview. T. Susi, M. Johannesson and P. Backlund. 2005, Tech. Rep.

9. Serious games...and less! Blackman, Sue. DOI:https://doi.org/10.1145/1057792.1057802, 2005, SIGGRAPH Comput. Graph., Vol. 39, pp. 12-16.

10. A Virtual Reality Application for Additive Manufacturing Process Training. Renner, Alex, Holub, Joseph, Sridhar, Shubang, Evans, Gabe, and Winer, Eliot. 2017, Proceedings of the ASME 2015 International Design Engineering Technical Conferences and Computers.

11. **Projects, diva - Good Practice for Dissemination and Valorization of Educational.** *Handbook for Dissemination, Exploitation and Sustainability of Educational Projects.* 2009.

12. https://www.smartechanalysis.com/reports/2019-additive-manufacturing-market-outlook/. Additive Manufacturing Market Outlook and Summary of Opportunities. 2019.

13. A framework for teaching the fundamentals of additive manufacturing and enabling rapid innovation. **Go**, **Jamison, Hart A. John.** 2016, Additive Manufacturing, Vol. 10, pp. 76-87.

14. Preparing industry for additive manufacturing and its applications: Summary & recommendations from a National Science Foundation workshop. Simpson, Timothy; Williams, Chiristopher and Hripko, Michael. 2017, Additive Manufacturing, Vol. 13, pp. 166-178.





# 8 Glossary

# APPENDIX 1: GLOSSARY OF TERMS REGARDING LEARNING CONTEXT AND LEARNING TOOLS

Learning context: is where the learning takes places<sup>1</sup>.

**Context** is the set of circumstances that are relevant for the learner to build knowledge when referring to content<sup>2</sup>.

Learning content: The resources used in teaching and learning to achieve desired learning objectives<sup>3</sup>.

**Distance learning**: students use instructional material (both print and electronic media) and receive instructions from teacher at different times. It could be real-time using Microsoft Teams, Blackboard Collaborate, Zoom or/and similar alternatives or flexibility timed. Thus, students are expected to be available for instruction synchronously sometimes. Work made by students was checked by teacher digitally<sup>4,5,6</sup>. They also often include face-to-face workshops, summer schools or 'residentials' as part of the degree programme<sup>7</sup>

**On-line learning**: Non-live teaching. Students are not expected to be available at any specific time or day for classroom instruction from teacher<sup>8</sup>. Students have access to a Virtual Learning Environment (VLE) such as Moodle or Dokeos. The VLE acts as a communication medium and interactive learning tool. Some entities provide tutor support to students undertaking the programme. These tutors are contactable via email or Skype when required <sup>3,4,5</sup>.

**Classroom learning**: presential learning. The learning environment is created within the physical walls of a classroom where students and teacher are physically.

- Lecturing: a type of presential class where teacher talks about a subject for an extended period of time. Little interaction between teacher and students. One-way method<sup>8</sup>.
- **Seminars**: a type of presential class where students take turns to give their input regarding a subject to the class. Students discuss what they have learned from the lecture<sup>9</sup>.
- **Workshop**: a type of presential class similar to seminars where students speaks and teacher moderate the discussion about a specific subject. Workshop involve more interactive exercises to encourage communication between participants and it can takes a whole day or multiple days<sup>8</sup>.

**Laboratory**: practical activities about a subject studied on the class. Students learn by first-hand experience and practice who have learnt on theorical class working collaboratively or individually.

**Internship in company**: a short-term work experience offered by companies for student to get some entry-level exposure to a particular industry or field. Student develops hard and soft skills<sup>10</sup>.

**In company training/on the job training**: practical approach or training course to acquire new competences and skills needed for a job delivered by the company to a targeted workers<sup>11</sup>.

**Blended learning**: learning which combines presential and on-line learning. On-line content ranges from 30 % to 80 %.

**Learning tool:** an instrument designed to be used by learners to provide a structure for growing learning skills and behaviors and/or systematically collecting and thinking about key information<sup>12</sup>.





**Teaching Factory**: is a concept to incorporate the learning and working environment from which realistic and relevant learning experiences arise. It follows a two-way knowledge transfer channel, where manufacturing topics are the basis for new sinergy models between academia and industry. Novel ideas and solutions are exchange from academia and industry for balancing the time and cost requerid for learning and testing solutions to manufacturing problems and deepening the knowledge of industry and academia through production innovation or real-life problems. There are two operational schemes: "factory to classroom" and "academia to industry". The "factory to classroom" concept aims at transferring the real manufcaturing environment to the classroom while the "academia to industry" concept aims to transfer the knowledge from academia to industry<sup>13</sup>.

**Serious games**: Serious games combine learning strategies, knowledge and structures, and game elements to teach specific skills, knowledge and attitudes. They are designed to solve problems in several areas and involve challenges and rewards, using the entertainment and engagement components provided when the user is playing games <sup>14</sup>. In education games are used to teach specific subjects through gamified exercises and simulations. In this case are also known as "educational games".

**Augmented reality**: Augmented Reality (AR) is a technology that allows virtual elements to be superimposed onto our vision of reality. This is achieved through the use of digital visual elements, sound, or other sensory stimuli delivered via technology<sup>15</sup>. This technology can enable teachers to show virtual examples of concepts and add gaming elements to provide textbook material support. This will enable students to learn faster and memorize information<sup>16</sup>.

**Project based learning**: Project Based Learning is a teaching method in which students gain knowledge and skills by working for an extended period of time to investigate and respond to an authentic, engaging, and complex question, problem, or challenge<sup>17</sup>.

**Case study**: A case study is an account of an activity, event or problem that contains a real or hypothetical situation and includes the complexities you would encounter in the workplace. Case studies are used to help students see how the complexities of real life influence decisions. Analysing a case study requires students to practice applying their knowledge and their thinking skills to a real situation<sup>18</sup>. To learn from a case study analysis students will be "analysing, applying knowledge, reasoning and drawing conclusions" (Kardos & Smith 1979).

**Lecturing**: a type of presential class where teacher talks about a subject for an extended period of time. Little interaction between teacher and students. One-way method<sup>8</sup>.

**Simulation software:** software based on the process of modelling a real phenomenon with a set of mathematical formulas. It is, essentially, a program that allows the user to observe an operation through simulation without performing that operation. Simulation software is used widely to design equipment so that the final product will be as close to design specifications as possible without expensive in process modification<sup>19</sup>. These software generate model to provide support for the decisions of managers and engineers as well as for training purposes. Simulation techniques aid understanding and experimentation, as the models are both visual and interactive<sup>20</sup>.

**Practical activities**: Any activity that allows pupils to have direct, often hands-on, connection with the phenomena these are studying<sup>21</sup>.

**Group work**: method of instruction that gets students to work together in groups. It requires students to engage in learning activities within the same group over a period while working on a substantial task with a shared outcome (e.g. a report or a project)<sup>22</sup>.

**Educational videos and animations**: videos and animations used as a visual aid to facilitate learning. They are used by educators to make the content engaging, easy to understand and emotionally accessible to all kinds of students.





These resources allow to explain complex ideas in a simple way. They keep learners focused on the content and create a distinct experience that learners are more likely to remember<sup>23,24</sup>.

1 https://www.igi-global.com/dictionary/ubiquitous-learning-supporting-systems/16847

2 Figueiredo, Antonio Dias de. (2005). Learning Contexts: A Blueprint For Research. Interactive Educational Multimedia, ISSN 1576-4990, Nº. 11, 2005, pags. 127-139.

3 https://www.igi-global.com/dictionary/enhancing-student-agency-as-a-driver-of-inclusion-in-online-curriculum-pedagogy-and-learning-content/67168

4<u>https://www.thecriticalthinkingchild.com/the-difference-between-remote-learning-e-learning-distance-learning-and-at-home-schooling/</u>

5 Moore, J.L., et al., e-Learning, online learning, and distance learning environments: Are they the same?, Internet and Higher Education (2010), doi:10.1016/j.iheduc.2010.10.001

6 https://www.aeseducation.com/blog/online-learning-vs-distance-learning

7 https://www.staffordglobal.org/articles-and-blogs/whats-the-difference-between-online-and-distance-learning/

8 https://wintersession.uconn.edu/2020/11/05/online-vs-distance-learning-whats-the-difference/#

9 https://www.studentassembly.org/seminar-vs-lecture-course-vs-class-terms-youll-need-to-survive-college/

10 https://www.themuse.com/advice/what-is-an-internship-definition-advice

11 https://www.valamis.com/hub/on-the-job-training

12 *"Faculty Guidebook- A comprehensive tool for improving faculty performance"*. Chapter: 3.4.1 Overview of Effective Learning Tools by Carol Nancarrow (English, Sinclair Community College). 4<sup>th</sup> Edition Project Directors. Steven W. Beyerlein, Carol Holmes, Daniel K. Apple.

13 G. Chryssolouris, D. Mavrikios, L. Rentzos, *"The Teaching Factory: A Manufacturing Education Paradigm"*, Procedia CIRP, Volume 57, 2016, Pages 44-48, ISSN 2212-8271, https://doi.org/10.1016/j.procir.2016.11.009. 14 https://grendelgames.com/what-are-serious-games/

15 https://www.investopedia.com/terms/a/augmented-reality.asp

16 <u>https://elearningindustry.com/augmented-reality-in-education-staggering-insight-into-future</u>

17 https://www.pblworks.org/what-is-pbl

18 https://www.student.unsw.edu.au/writing-case-study-report-engineering

19 https://www.youtube.com/watch?v=EF9v-P0dDg4

20 https://www.twi-global.com/technical-knowledge/faqs/faq-what-is-simulation#WhatDoesitMean

21 The National Strategies, 2008.

22 https://www.teaching.unsw.edu.au/group-work

23 https://elearningindustry.com/video-learning-animation-styles-and-best-practices-to-follow

24 <u>https://elearningindustry.com/how-animation-based-learning-can-benefit-online-courses</u>